#### CHAMPAIGN COUNTY BOARD OF HEALTH

Brookens Administrative Center 1776 E. Washington Urbana, IL 61802 Phone: (217) 384-3772 Fax: (217) 384-3896

#### **Champaign County Board of Health**

Tuesday, June 20, 2017 5:30 PM

Location: Champaign-Urbana Public Health District 201 W. Kenyon, Champaign, IL Main Conference Room (Park & Enter on North Side of Facility—Middle Door)

#### AGENDA

#### **ITEM**

- A. Call to Order
- B. Roll Call

#### C. Approval of Agenda/Addenda

- D. Approval of Minutes 1. March 21, 2017
- E. Public Participation on Agenda Items Only

#### F. Correspondence and Communications

#### G. SmileHealthy

1.	Monthly Report – January 2017	4-7
2.	Monthly Report – February 2017	8-13
3.	Monthly Report – March 2017	14-19
4.	Monthly Report – April 2017	20-25

#### H. CUPHD

1.	Approval of CUPHD Invoice for February 2017 Services	26
2.	Approval of CUPHD Invoice for March 2017 Services	27

- Approval of CUPHD Invoice for March 2017 Services
   Approval of CUPHD Invoice for April 2017 Services
- CUPHD Monthly Division Reports March 2017 to May 2017 Reports can be viewed at: http://www.c-uphd.org/monthly-reports.html
  - a. Administrative Training
  - b. Environmental Health
  - c. Human Resources
  - d. Infectious Disease
  - e. Maternal & Child Health
  - f. Planning & Research
  - g. Wellness & Health Promotion
- 5. Discussion Only of the Renewal of the Intergovernmental Agreement between the Champaign-Urbana Public Health District (CUPHD) and the County of Champaign and the Champaign County Health Department for the Provision of Public Health Services by the CUPHD

PAGE NO.

1-3

28

29-43

### Champaign County BOH Meeting Agenda Page 2

# I. Old Business

I. Old Business	
1. Environmental Health	
<ul><li>a. Status of An Ordinance Amending Ordinance of Champaign County</li><li>b. Approval of An Ordinance Amendin Ordinance of Champaign County</li></ul>	44-85
2. Discussion of Sewage Complaint, Ludlow-2	2016-CH-206 86
J. Other Business	

# K. Public Participation on Non-Agenda Items Only

L. Next Meeting 1. August 15, 2017 at 5:30 PM

# M. Adjournment

1 2	CHAMPAIGN COUNTY BOARD OF HEALTH
3 4 5	Tuesday, March 21, 2017
6 7	Call to Order
8 9 10 11	The Champaign County Board of Health held a meeting on March 21, 2017 at the Champaign-Urbana Public Health District office, 201 W. Kenyon Road, Champaign. The meeting was called to order at 5:30 PM by President, Krista Jones.
12 13	Roll Call
14 15 16 17 18	Upon roll call, the following Board members were found to be present: Krista Jones, President, Dr. Michael Ruffatto, Vice President, David King, David Thies, Dr. Dorothy Vura-Weis, and Bradley Clemmons. Dr. John Peterson, Secretary/Treasurer, and Julie Kumar were absent.
19 20	Also present were: Julie Pryde, CUPHD Administrator, Jim Roberts, Director of Environmental Health, and Michael Flanagan, Program Coordinator.
21 22 23	Approval of Agenda/Addendum
23 24 25 26	Dr. Ruffatto made a motion to approve the March 21, 2017 agenda. Dr. Vura-Weis seconded the motion. With all in favor, the motion carried.
27 28	Approval of Minutes
29 30 31 32	David King made a motion to approve meeting minutes from November 15, 2016 and December 6, 2016. Dr. Ruffatto seconded the motion. Dr. Vura-Weis suggested the meeting minutes from November 15, 2016 specify Danville where the VA Hospital was referenced on page 3. With all in favor, the motion carried.
33 34 25	Public Participation on Agenda Items Only
35 36 37	None
38 39	Correspondence and Communications
40 41 42 43 44	Dr. Vura-Weis addressed the Board regarding opiate deaths. Julie Pryde presented and discussed statistics related to five years of data in relation to Champaign County death records. There have been 137 saves with the naloxone program. CUPHD will be receiving a portion of a \$225,000 grant to provide training on Narcan to other counties. The majority of the grant will go to hospitals.
45 46	Smile Healthy
47 48 49 50 51 52	Dr. Ruffatto made a motion to receive and place on file the October, November and December 2016 SmileHealthy monthly reports. Dr. Vura-Weis seconded the motion.

- 54 March 21, 2017 Page 2
- 55
- 56 57

60

With all in favor, the motion carried.

#### 58 59 CUPHD

Dr. Vura-Weis made a motion to approve the CUPHD invoices for October, 61 62 November, and December 2016 and January 2017 services. David King seconded the 63 motion. With all in favor, the motion carried.

- 64 65 CUPHD Monthly Reports for November 2016 to February 2017 are available online. David Thies made a motion to approve and place on file the monthly reports for 66 CUPHD. Dr. Ruffatto seconded the motion. David King noted that he did not see the 67 68 reports for MCH or planning and research. With all in favor, the motion carried. 69
- 70 Jim Roberts presented information regarding the new Illinois Food Code. The 71 CUPHD ordinance will need to be updated and the County's food section of their 72 ordinance will need to be reviewed. Illinois will adopt the national model and compliance 73 and enforcement will be at a local level. Open houses for input from food operators will 74 be conducted during April or May with proposed ordinance changes by the end of the 75 year. Final updates are to be in place by July 1, 2018.
- 76 77 **Old Business**
- 78

79 Jim Roberts reported to the Board that the Ordinance Amending Fees Under the 80 Health Ordinance of Champaign County was deferred to the April committee of the 81 whole meeting. CUPHD will be responding to questions proposed by the Board and 82 present additional detailed information.

83

84 The State's Attorney has been to court several times in regards to the case of 85 raw sewage discharging on the ground in Ludlow. This has occurred at a single family 86 residence and the tenant has been removed from the property. The property will need a 87 new septic system prior to any future residence. 88

- 89 **Other Business** 90
  - None
- 91 92
- 93 Public Participation on Non-Agenda Items Only
- 94

95 Pattsi Petrie addressed the Board regarding the information presented on opiate 96 deaths and noted that she would like to see cross tabbing of the information. In addition, 97 she commented on the new Illinois Food Code and has concerns over the scoring 98 methods and the lack of policies regarding sick employees going to work.

- 99
- 100 Next Meeting
- 101 102
  - The next meeting is scheduled for June 20, 2017 at 5:30 PM.
- 103 104

- **Board of Health Minutes**
- 105 106 March 21, 2017

107 Page 3

108

#### 109 **Adjournment**

110

#### With no further business to be discussed, David Thies made a motion to adjourn 111

- 112 the meeting at 7:01 PM. Dr. Vura-Weis seconded the motion. With all in favor, the motion carried. 113
- 114



# Champaign County Board of Health Monthly Report for January 2017, Fiscal Year 2017

Total number of children seen from all programs this month: **288** Total number of unique pediatric dental patients in BOH Fiscal Year 2015: **288** 

Breakdown of current month of patients for all programs by town.

- Bondville: 1
- Champaign: 103
- Fisher: 1
- Gifford: 1
- Mahomet: 6
- Philo: 15
- Rantoul: 65

- Savoy: 11
- Sidney: 25
- St. Joseph: 2
- Tolono: 2
- Urbana: 34
- Other/Unknown: 22

#### Education and Outreach JANUARY 2017

#### **Dental Education Report**

# Tuesday January 3rd

Staff hygienist did well child visits at Frances Nelson Health Center and had contact with **3 children** and **0 appointments** were made. Education materials were provided.

Staff Hygienist did prenatal visits at Frances Nelson Health Center and had contact with **1 woman** and **0 appointments** were made. Education materials were provided.

Staff hygienist had adults visit at Frances Nelson Health Center and contact with 2 adult patients experiencing dental pain and 1 dental appointment was made.

#### Thursday January 5<sup>th</sup>

Staff hygienist did well child visits at Frances Nelson Health Center and had contact with **2 children** and **1 appointment** was made. Education materials were provided.

#### Tuesday January 10<sup>th</sup>

Staff hygienist did well child visits at Frances Nelson Health Center and had contact with **2 children** and **1 appointment** was made. Education materials were provided.

Staff hygienist went to Savoy Head Start and presented to **140 children**. Education materials and supplies were provided for each child.

#### Wednesday January 11th

Staff hygienist did well child visits at Frances Nelson Health Center and had contact with **9 children** and **10 appointments** were made. (One child had 3 siblings and I made those appointments as well.) Education materials were provided.

Staff hygienist did prenatal visits at Frances Nelson Health Center and had contact with **7 women** and **4 appointments** were made. Education materials were provided.

#### Friday January 13<sup>th</sup>

Staff hygienist did well child visits at Frances Nelson Health Center and had contact with **5 children** and **4 appointments** were made. Education materials were provided.

Staff hygienist did prenatal visits at Frances Nelson Health Center and had contact with **3 women** and **3 appointments** were made. Education materials were provided.

# Tuesday January 17th

Staff hygienist went to Urbana Head Start and presented to **50 children**. Education materials and supplies were provided for each child.

# Wednesday January 18th

Staff hygienist went to Urbana Head Start and presented to 53 children. Education materials and supplies were provided for each child.

# Tuesday January 24th

Staff hygienist went to Champaign Head Start and presented to **45 children**. Education materials and supplies were provided for each child.

Staff hygienist did well child visits at Frances Nelson Health Center and had contact with 1 child and 0 appointments were made. Education materials were provided.

Staff hygienist did prenatal visits at Frances Nelson Health Center and had contact with **1 woman** and **0 appointments** were made. Education materials were provided.

#### Wednesday January 25th

Staff hygienist did well child visits at Frances Nelson Health Center and had contact with **8 children** and **3 appointments** were made. Education materials were provided.

Staff hygienist did prenatal visits at Frances Nelson Health Center and had contact with **7 women** and **1 appointment** was made. Education materials were provided.

# Thursday January 26<sup>th</sup>

Staff hygienist did well child visits at Frances Nelson Health Center and had contact with **3 children** and **3 appointments** were made. Education materials were provided.

Staff hygienist did prenatal visits at Frances Nelson Health Center and had contact with **3 women** and **1 appointment** was made. Education materials were provided.

#### Friday January 27<sup>th</sup>

Staff hygienist did well child visits at Frances Nelson Health Center and had contact with **7 children** and **3 appointments** were made. Education materials were provided.

Staff hygienist did prenatal visits at Frances Nelson Health Center and had contact with **2 women** and **2 appointments** were made. Education materials were provided.

# Monday January 30<sup>th</sup>

Staff hygienist did 1 prenatal visit. Staff hygienist was in the clinic on this day and instructed patient to make appointment at dental clinic following prenatal appointment.

Staff hygienist did **1** adult visit with a patient experiencing pain. Staff hygienist was in the clinic on this day and instructed patient to make an emergency visit at the dental clinic following his appointment.

#### Tuesday January 31<sup>st</sup>

Staff hygienist visited Rantoul Head Start and presented to **97 children**. Education materials and supplies were provided for each child.

#### Total number of contacts: 453

Total number of HS/EHS:385Total number of prenatal:25Total number of prenatal appointments:11Total well child visits:40Smile Healthy Dental Center is home:20Other Dental Home:9No dental home need follow up:8Infant, no teeth yet:3Total number of well child appointments made:25Total number of adult visits for dental pain:3

#### SmileHealthy, a program of Promise Healthcare Champaign County Board of Health Child Dental Access Program Fiscal Year 2017 Report

	Jan 17	Feb 17	March 17*	April 17	May 17	June 1	July 17	Aug 17	Sep 17	Oct 17	Nov 17	Dec 17	Total
Bondville	1												
Broadlands		l					°				-		
Champaign	103												10
Dewey													10
Fisher	1									1949 - 19			
Foosland													1
Gifford	1												
Homer	1						ana ya						
Ivesdale		2				8							
Ludlow													(
Mahomet	6										978. 278		
Ogden											-		(
Penfield	ĺ						-						(
Pesotum		~											(
Philo	15												15
Rantoul	65												61
Royal													(
Sadorus													(
Savoy	11												11
Seymour										2			(
Sidney	25		1										29
St. Joseph	2		1 1										25
Thomasboro													(
Tolono	2	sa n											
Urbana	34												34
Other/Unk	22												22
Total	288	0	o	0	o	0	0	0	o	0	0	0	
Total Unique													
atients in FY	288												
Education													
Contacts	453											Ľ	453

"Werthern Routhlettern converter Weiter alter Although Genetical and gene



# Champaign County Board of Health Monthly Report for February 2017, Fiscal Year 2017

Total number of children seen from all programs this month: **376 including 49** from Give Kids A Smile

Total number of unique pediatric dental patients in BOH Fiscal Year 2015: 633

Breakdown of current month of patients for all programs by town.

- Champaign: 93
- Fisher: 2
- Homer: 1
- Mahomet: 7
- Ogden: 1
- Philo: 4
- Rantoul: 70

- Sadorus: 1
- Savoy: 14
- St. Joseph: 20
- Thomasboro: 12
- Tolono: 20
- Urbana: 50
- Other/Unknown: 32 + 49 GKAS

# FEBRUARY 2017

# **Dental Education Report**

# Wednesday February 1<sup>st</sup>

Staff hygienist did well child visits at Frances Nelson Health Center and had contact with 1 child and 0 appointments were made. Education materials were provided.

Staff Hygienist did prenatal visits at Frances Nelson Health Center and had contact with **11** woman and **6 appointments** were made. Education materials were provided.

Staff hygienist went to Daily Bread Soup Kitchen and had contact with **35 adults.** Materials about Frances Nelson and Smile Healthy Dental/Mobile Clinic were provided as well as toothbrushes.

Frances Nelson staff went to Eastern Illinois Foodbank's "Pop-up Pantry" and had contact with **276 people.** Frances Nelson staff had contact with a diverse group of people during event, including young children, grade school aged children, adults, and senior citizens. Materials about Frances Nelson and Smile Healthy Dental/Mobile Clinic were provided as well as **22 adult** toothbrushes and **6 child's toothbrushes**.

# Friday February 3rd

Staff hygienist did well child visits at Frances Nelson Health Center and had contact with **3** children and **1 appointment** was made. Education materials were provided.



Staff hygienist did prenatal visits at Frances Nelson Health Center and had contact with **3** women and **1 appointment** was made. Education materials were provided.

#### Tuesday January 7th

Staff hygienist went to Rantoul Start and presented to **96 children**. Education materials and supplies were provided for each child.

# Wednesday February 8th

Staff hygienist did well child visits at Frances Nelson Health Center and had contact with 4 children and 1 appointment was made. Education materials were provided.

Staff hygienist did prenatal visits at Frances Nelson Health Center and had contact with 7 women and 2 appointments were made. Education materials were provided.

Staff hygienist went to Cooperative Nursery and had contact with **30 children**. Education materials and supplies were provided.

Staff hygienist had contact with **3 DEERP patients** and made **2 appointments**. One patient had already been referred to an oral surgeon and did not make the appointment once I informed them SHDC was not an oral surgeon's office. Due to the weather, I contacted the patients via phone.

Frances Nelson Board Member went to Eastern Illinois Foodbank "Pop-up Pantry" and had contact with **125 people**. Frances Nelson board member had contact with a diverse group of people during event, including young children, grade school aged children, adults, and senior citizens. Materials about Frances Nelson and Smile Healthy Dental/Mobile Clinic were provided as well as **15 child's toothbrushes**.

#### Tuesday February 14<sup>th</sup>

Staff hygienist did well child visits at Frances Nelson Health Center and had contact with 4 children and 4 appointments were made. Education materials were provided.

Staff hygienist had contact with **1** adult for dental pain during a well child visit and **0** appointments were made.

Staff hygienist went to Savoy Head Start and presented to **138 children**. Education materials and supplies were provided for each child.

#### Wednesday February 15th



Frances Nelson staff went to Eastern Illinois Foodbank's "Pop-up Pantry" and had contact with 111 people. Frances Nelson staff had contact with a diverse group of people during event, including young children, grade school aged children, adults, and senior citizens. Materials about Frances Nelson and Smile Healthy Dental/Mobile Clinic were provided as well as 11 child's toothbrushes.

# Friday February 17th

Staff hygienist did well child visits at Frances Nelson Health Center and had contact with 11 children and 8 appointments were made. (Four of the appointments which were made were siblings of well child patient.) Education materials were provided.

Staff hygienist did prenatal visits at Frances Nelson Health Center and had contact with **1** woman and **1** appointment was made. Education materials were provided.

# Saturday February 18th

Smile Healthy interns went to Parkland's Latino Dental Event and had contact with **15 students** and **4 students** were interested in services offered by Frances Nelson. Materials about Frances Nelson and Smile Healthy Dental/Mobile Clinic were provided.

# Tuesday February 21<sup>st</sup>

Staff hygienist went to Urbana Head Start and presented to **42 children**. Education materials and supplies were provided for each child.

Staff Hygienist went to South Side Elementary and had contact with **50 children**. Education materials and supplies were provided for each child.

#### Wednesday February 22<sup>nd</sup>

Staff hygienist did well child visits at Frances Nelson Health Center and had contact with **3** children and **2 appointments** were made. Education materials were provided.

Staff hygienist did prenatal visits at Frances Nelson Health Center and had contact with **3** women and **0** appointments were made. Education materials were provided.

Frances Nelson staff went to Eastern Illinois Foodbank's "Pop-up Pantry" and had contact with **119 people.** Frances Nelson staff had contact with a diverse group of people during event, including young children, grade school aged children, adults, and senior citizens. Materials about Frances Nelson and Smile Healthy Dental/Mobile Clinic were provided as well as **20 child toothbrushes** and **18 adult toothbrushes**.

Staff hygienist had contact with 1 DEERP patient and made 1 appointment.



Staff hygienist went to La Petite day care and had contact with **45 children**. Education materials and supplies were provided for each child.

# Thursday February 23rd

Staff hygienist had contact with **1 adult** patient for dental pain and **1 appointment** was made. Staff hygienist went to Devonshire KinderCare and had contact with **50 children**. Education materials and supplies were provided for each child.

Staff hygienist went to Holy Cross Elementary and had contact with **33 children**. Education materials and supplies were provided from each child.

# Friday February 24th

Staff hygienist did well child visits at Frances Nelson Health Center and had contact with 13 children and 9 appointments were made. Education materials were provided.

Staff hygienist did prenatal visits at Frances Nelson Health Center and had contact with 6 **women** and 4 **appointments** were made. Education materials were provided.

# Tuesday February 28th

Staff hygienist visited Champaign Head Start and presented to **48 children**. Education materials and supplies were provided for each child.

Staff hygienist went to St. Thomas Elementary and had contact with **30 children**. Education materials and supplies were provided for each child.

Total number of contacts: 1,319
Total number of HS/EHS: 324
Total number of prenatal: 31
Total number of prenatal appointments: 14
Total well child visits: 39
Smile Healthy Dental Center is home: 27
Other Dental Home: 6
No dental home need follow up: 1
Infant, no teeth yet: 5
Total number of well child appointments made: 25
Total number of adult visits for dental pain: 2
Total number of appointments made: 1
Total number of DEERP patients: 4
Total appointments made: 3
Total number of presentation/health event contacts: 253
<b>810</b> Planation - Da



Total number of food pantry contacts: 666

# SmileHealthy, a program of Promise Healthcare Champaign County Board of Health Child Dental Access Program Fiscal Year 2017 Report

	Jan 17	Feb 17*	March 17	April 17	May 17	June 1	July 17	Aug 17	Sep 17	Oct 17	Nov 17	Dec 17	Total
Bondville	1												1
Broadlands													C
Champaign	103	93											196
Dewey													C
Fisher	1	2											C 3
Foosland								1					0
Gifford	1											i i	1
Homer		1											1
Ivesdale													0
Ludlow													0
Mahomet	6	7											13
Ogden		1											1
Penfield													0 0 19 135
Pesotum													0
Philo	15	4											19
Rantoul	65	70											135
Royal													0
Sadorus	ĺ	1											1
Savoy	11	14											25
Seymour													0
Sidney	25												25
St. Joseph	2	20							ar ar ar				25 0 25 22 12 22 84
Thomasboro		12											12
Tolono	2	20											22
Urbana	34	50											84
Other/Unk	22	81											103
Total	288	376	o	0	o	0	0	0	o	0	o	0	
Total Unique Patients in FY	300	622											
	288	633											
Education Contacts	453	1319										E	1772



# Champaign County Board of Health Monthly Report for March 2017, Fiscal Year 2017

Total number of children seen from all programs this month: **278** Total number of unique pediatric dental patients in BOH Fiscal Year 2015: **836** 

Breakdown of current month of patients for all programs by town.

- Champaign: 116
- Fisher: 1
- Gifford: 3
- Ludlow: 1
- Mahomet: 10
- Philo: 4
- Rantoul: 54

- Sadorus: 3
- Savoy: 11
- Sidney: 8
- St. Joseph: 3
- Tolono: 1
- Urbana: 44
- Other/Unknown: 19

# **MARCH 2017**

**Dental Education Report** 

# Wednesday March 1<sup>st</sup>

Staff Hygienist did prenatal visits at Frances Nelson Health Center and had contact with **2** woman and **2** appointments were made. Education materials were provided.

Staff hygienist went to Daily Bread Soup Kitchen and had contact with **205 adults.** Materials about Frances Nelson and Smile Healthy Dental/Mobile Clinic were provided as well as toothbrushes.

Frances Nelson staff went to Eastern Illinois Foodbank's "Pop-up Pantry" and had contact with **180 people.** Frances Nelson staff had contact with a diverse group of people during event, including young children, grade school aged children, adults, and senior citizens. Materials about Frances Nelson and Smile Healthy Dental/Mobile Clinic were provided as well as **22 adult** toothbrushes and **50 child's toothbrushes.** 

# Friday March 3rd

Staff hygienist did well child visits at Frances Nelson Health Center and had contact with 1 children and 1 appointment was made. Education materials were provided.

Staff hygienist did prenatal visits at Frances Nelson Health Center and had contact with 1 women and 1 appointment was made. Education materials were provided.

# Saturday March 4<sup>th</sup>



Staff hygienist went to Read Across America and had contact with **350 people**. Staff hygienist had contact with a diverse group of people during the event, including young children, grade school children, and adults. Materials about Frances Nelson and Smile Healthy Dental/Mobile Clinic were provided as well as **103 children's toothbrushes**.

# Tuesday March 7th

Staff hygienist went to Rantoul Start and presented to **102 children**. Education materials and supplies were provided for each child.

# Wednesday March 8th

Staff hygienist did well child visits at Frances Nelson Health Center and had contact with 1 children and 1 appointment was made. Education materials were provided.

Staff hygienist did prenatal visits at Frances Nelson Health Center and had contact with 4 **women** and **3 appointments** were made. Education materials were provided.

Staff hygienist went to Prince of Peace learning center and had contact with 80 children. Education materials and supplies were provided for each child.

Staff hygienist had contact with 1 DEERP patients and made 2 appointments. Patient was already an established patient. I made another appointment as well as for her sister.

Frances Nelson Board Member went to Eastern Illinois Foodbank "Pop-up Pantry" and had contact with **100 people**. Frances Nelson board member had contact with a diverse group of people during event, including young children, grade school aged children, adults, and senior citizens. Materials about Frances Nelson and Smile Healthy Dental/Mobile Clinic were provided as well as **15 child's toothbrushes**.

#### Saturday March 11th

Staff hygienist attended Give Kids a Smile at Parkland College Dental Clinic and had contact with **75 people.** Materials about Frances Nelson and Smile Healthy Dental/Mobile Clinic were provided.

# Tuesday March 14th

Staff hygienist went to Savoy Head Start and presented to **112 children**. Education materials and supplies were provided for each child.

#### Wednesday March 15<sup>th</sup>



A PROGRAM OF PROMISE HEALTHCARE Staff hygienist did well child visits at Frances Nelson Health Center and had contact with **0** children and **0** appointments was made. Education materials were provided.

Staff hygienist did prenatal visits at Frances Nelson Health Center and had contact with 1 woman and 0 appointments were made. Education materials were provided.

Staff hygienist went to the Hope Center and had contact with **48 people**. Materials about Frances Nelson and Smile Healthy Dental/Mobile Clinic were provided.

Frances Nelson intern went to Eastern Illinois Foodbank's "Pop-up Pantry." Frances Nelson intern assisted the pop-up pantry visitors with their groceries. No information about Frances Nelson/Smile Health Dental Center was distributed at this time.

# Thursday March 16<sup>th</sup>

Staff hygienist did well child visits at Frances Nelson Health Center and had contact with 1 child and 1 appointment was made. Education materials were provided.

Staff hygienist did prenatal visits at Frances Nelson Health Center and had contact with **1** woman and **0** appointments were made. Education materials were provided.

#### Saturday March 18th

Promise Healthcare staff went to Deliverance Temple Health Fair and had contact with 13 people. Materials about Frances Nelson and Smile Healthy Dental/Mobile Clinic were provided as well as 9 toothbrushes.

# Tuesday March 21<sup>st</sup>

Staff hygienist went to Urbana Head Start and presented to **77 children**. Education materials and supplies were provided for each child.

# Wednesday March 22<sup>nd</sup>

Staff hygienist did well child visits at Frances Nelson Health Center and had contact with **0** children and **0 appointments** were made. Education materials were provided.

Staff hygienist did prenatal visits at Frances Nelson Health Center and had contact with **4 women** and **2 appointments** were made. Education materials were provided.

Frances Nelson staff went to Eastern Illinois Foodbank's "Pop-up Pantry" and had contact with **53 people.** Frances Nelson staff had contact with a diverse group of people during event, including young children, grade school aged children, adults, and senior citizens. Materials about Frances Nelson and Smile Healthy Dental/Mobile Clinic were provided.



Staff hygienist had contact with 1 DEERP patient and made 1 appointment.

# Tuesday March 28th

Staff hygienist visited Champaign Head Start and presented to **48 children**. Education materials and supplies were provided for each child.

# Wednesday March 29th

Staff hygienist did well child visits at Frances Nelson Health Center and had contact with 0 children and 0 appointments were made. Education materials were provided.

Staff hygienist did prenatal visits at Frances Nelson Health Center and had contact with **3** women and **1 appointment** was made. Education materials were provided.

Frances Nelson staff went to Eastern Illinois Foodbank's "Pop-up Pantry" and had contact with **25 people.** Frances Nelson staff had contact with a diverse group of people during event, including young children, grade school aged children, adults, and senior citizens. Materials about Frances Nelson and Smile Healthy Dental/Mobile Clinic were provided.

Staff hygienist went to Chesterbrook Academy and had contact with 62 children. Education materials and supplies were provided.

#### Thursday March 30th

Frances Nelson intern attended Type One, Type Two, Type you event and had contact with 25 people. Materials about Frances Nelson and Smile Healthy Dental/Mobile Clinic were provided.

# Friday March 31<sup>st</sup>

Staff hygienist did well child visits at Frances Nelson Health Center and had contact with 4 children and 2 appointments were made. Education materials were provided.

Staff hygienist did prenatal visits at Frances Nelson Health Center and had contact with **1** woman and **0** appointments were made. Education materials were provided.

Staff hygienist went to Cunningham Children's Home Health Fair and had contact with **75** people. Materials about Frances Nelson and Smile Healthy Dental/Mobile Clinic were provided as well as toothbrushes.

#### Total number of contacts: 1656

Total number of HS/EHS: 339



Total number of prenatal: 17

Total number of prenatal appointments: 12

Total well child visits: 7

Smile Healthy Dental Center is home: 0

**Other Dental Home: 2** 

No dental home need follow up: 0

Infant, no teeth yet: 0

Total number of well child appointments made: 5

Total number of adult visits for dental pain: 0

Total number of appointments made: 0

Total number of DEERP patients: 2

**Total appointments made: 3** 

Total number of presentation/health event contacts: 680

Total number of food pantry contacts: 611

#### SmileHealthy, a program of Promise Healthcare Champaign County Board of Health Child Dental Access Program Fiscal Year 2017 Report

	Jan 17	Feb 17*	March 17	April 17	May 17	June 1	July 17	Aug 17	Sep 17	Oct 17	Nov 17	Dec 17	Total
Bondville	1												
Broadlands													2
Champaign	103	93	116						0				31
Dewey							[						
Fisher	1	2	1										
Foosland						1							
Gifford	1		3			Î							
Homer		1				1		9990) 2002 - 2003 - 2004					
Ivesdale													- 22 - 55 
Ludlow			1			[							
Mahomet	6	7	10										2
Ogden		1											2
Penfield												_	
Pesotum													
Philo	15	4	4			1		1					2
Rantoul	65	70	54					1					18
Royal													
Sadorus		1	3										
Savoy	11	14	11										3
Seymour													
Sidney	25		8		a an a								3
St. Joseph	2	20	3										2
Thomasboro		12											1
Tolono	2	20											2
Urbana	34	50	44										12
Other/Unk	22	81	19										12
Total	288	376		0	0	` o	0	0	0	0	0	0	
Total Unique													
Patients in FY	288	633	836										
Education													
Contacts	453	1319	1656										342

Silversia des Materiales et Estador anciete and rel Characterial-de-



# Champaign County Board of Health Monthly Report for April 2017, Fiscal Year 2017

Total number of children seen from all programs this month: **311** Total number of unique pediatric dental patients in BOH Fiscal Year 2015: **1068** 

Breakdown of current month of patients for all programs by town.

- Bondville: 1
- Broadlands: 1
- Champaign: 109
- Fisher: 2
- Gifford: 1
- Mahomet: 27
- Pesotum: 2
- Philo: 4
- Rantoul: 30

- Sadorus: 4
- Savoy: 20
- Sidney: 8
- St. Joseph: 3
- Thomasboro: 2
- Tolono: 19
- Urbana: 50
- Other/Unknown: 29

# **APRIL 2017**

#### **Dental Education Report**

# Saturday April 1<sup>st</sup>

Staff hygienist went to Ready. Set. Grow. and had contact with **150 people**. Materials about Frances Nelson and Smile Health Dental clinic were distributed as well as education materials and toothbrushes.

#### Sunday April 2<sup>nd</sup>

Frances Nelson staff when to St. Mary's Catholic Church health fair and had contact with **25** people.

#### Monday April 3rd

Staff hygienist did a prenatal visit at Frances Nelson Health Center and had contact with **1** woman and **2 appointments** were made, an emergency appointment for the next day and a future prenatal new patient exam appointment. Education materials were provided.

# Tuesday April 4th

Staff hygienist went to Rantoul Start and presented to **97 children**. Education materials and supplies were provided for each child.

# Wednesday April 5<sup>th</sup>



A PROGRAM OF PROMISE HEALTHCARE Staff hygienist did well child visits at Frances Nelson Health Center and had contact with 7 children and 3 appointments were made. Education materials were provided.

Staff hygienist did prenatal visits at Frances Nelson Health Center and had contact with 7 women and 3 appointments were made. Education materials were provided.

Frances Nelson intern went to Eastern Illinois Foodbank "Pop-up Pantry" and had contact with **50 people.** Frances Nelson board member had contact with a diverse group of people during event, including young children, grade school aged children, adults, and senior citizens. Materials about Frances Nelson and Smile Healthy Dental/Mobile Clinic were provided.

Staff hygienist went to Daily Bread Soup Kitchen and had contact with **240 adults**. Materials about Frances Nelson and Smile Healthy Dental/Mobile Clinic were provided as well as toothbrushes.

# Friday April 7th<sup>th</sup>

Staff hygienist did well child visits at Frances Nelson Health Center and had contact with 5 children and 5 appointments were made. Education materials were provided.

Staff hygienist did prenatal visits at Frances Nelson Health Center and had contact with 3 **women** and **2 appointments** were made. Education materials were provided.

#### Saturday April 8th

Staff hygienist, staff member, and intern attended Parkland College Free Dental Clinic and had contact with **108 people.** Materials about Frances Nelson and Smile Healthy Dental/Mobile Clinic were provided.

#### Tuesday April 11<sup>th</sup>

Staff hygienist did well child visits at Frances Nelson Health Center and had contact with **1 child** and **2 appointments** was made. Education materials were provided.

Staff hygienist did prenatal visits at Frances Nelson Health Center and had contact with **0** woman and **0** appointments were made. Education materials were provided.

Staff hygienist went to Savoy Head Start and presented to **100 children**. Education materials and supplies were provided for each child.

Staff hygienist had contact with **1 patient** on the medical side for dental pain. Dr. Alburez completed a limited visual exam and determined patient did not need an appointment at this time.



# Wednesday April 12th

Staff hygienist did well child visits at Frances Nelson Health Center and had contact with 2 children and 2 appointments was made. Education materials were provided.

Staff hygienist did prenatal visits at Frances Nelson Health Center and had contact with **0** woman and **0** appointments were made. Education materials were provided.

Frances Nelson staff went to Eastern Illinois Foodbank's "Pop-up Pantry" and had contact with **53 people.** Frances Nelson staff had contact with a diverse group of people during event, including young children, grade school aged children, adults, and senior citizens. Materials about Frances Nelson and Smile Healthy Dental/Mobile Clinic were provided.

Staff hygienist had contact with 1 DEERP patient and made 1 appointment.

Staff hygienist went to McKinley Health Center (MHC) Special Populations Health Programs (SPHS) and had contact with **260 people.** Information about Frances Nelson and Smile healthy Dental/Mobile Clinic were provided.

# Friday April 14<sup>th</sup>

Staff hygienist did well child visits at Frances Nelson Health Center and had contact with **2** children and **2** appointments were made. Education materials were provided.

Staff hygienist did prenatal visits at Frances Nelson Health Center and had contact with 2 women and 0 appointments were made. Education materials were provided.

#### Monday April 17<sup>th</sup>

Staff hygienist did prenatal visits and had contact with 1 woman and made 1 appointment.

# Tuesday April 18th

Staff hygienist went to Urbana Head Start and presented to **101 children**. Education materials and supplies were provided for each child.

#### Wednesday April 19<sup>th</sup>

Staff hygienist did well child visits at Frances Nelson Health Center and had contact with 2 children and 1 appointment was made. Education materials were provided.

Staff hygienist did prenatal visits at Frances Nelson Health Center and had contact with **13** women and **2 appointments** were made. Education materials were provided.



Frances Nelson staff went to Eastern Illinois Foodbank's "Pop-up Pantry" and had contact with **40 people.** Frances Nelson staff had contact with a diverse group of people during event, including young children, grade school aged children, adults, and senior citizens. Materials about Frances Nelson and Smile Healthy Dental/Mobile Clinic were provided.

Staff hygienist went to the University of Illinois and presented to a community class and had contact with **150 people.** 

# Tuesday April 25th

Champaign Head Start has been postponed until May.

Staff hygienist went to Rantoul Resource Fair and had contact with **45 people.** Information about Frances Nelson and Smile Healthy Dental/Mobile clinic were provided as well as **20 toothbrushes**.

# Wednesday April 26th

Staff hygienist did well child visits at Frances Nelson Health Center and had contact with 5 children and 1 appointment was made. Education materials were provided.

Staff hygienist did prenatal visits at Frances Nelson Health Center and had contact with **12 women** and **4 appointments** were made. Education materials were provided.

Frances Nelson staff went to Eastern Illinois Foodbank's "Pop-up Pantry" and had contact with **25 people.** Frances Nelson staff had contact with a diverse group of people during event, including young children, grade school aged children, adults, and senior citizens. Materials about Frances Nelson and Smile Healthy Dental/Mobile Clinic were provided.

# Friday April 28th

Staff hygienist did prenatal visits at Frances Nelson Health Center and had contact with 1 woman and 1 appointment was made. Education materials were provided.

# Total number of contacts: 1360

Total number of HS/EHS: 298 Total number of prenatal: 39 Total number of prenatal appointments: 13 Total well child visits: 25 Smile Healthy Dental Center is home: 17 Other Dental Home: 8 No dental home need follow up: 0



Infant, no teeth yet: 0 Total number of well child appointments made: 16 Total number of adult visits for dental pain: 1 Total number of appointments made: 0 Total number of DEERP patients: 1 Total appointments made: 1 Total number of presentation/health event contacts: 588 Total number of food pantry contacts: 408

#### SmileHealthy, a program of Promise Healthcare Champaign County Board of Health Child Dental Access Program Fiscal Year 2017 Report

	Jan 17	Feb 17*	March 17	April 17	May 17	June 1	July 17	Aug 17	Sep 17	Oct 17	Nov 17	Dec 17	Total
Bondville	1			1		al de marine de la composition de la co							
Broadlands				1									1
Champaign	103	93	115	109	0	_							421
Dewey													0
Fisher	1	2	1	2	a ay 51								6
Foosland													(
Gifford	1		3	1									5
Homer		1											1
Ivesdale													(
Ludlow			1										1
Mahomet	6	7	10	27									50
Ogden		1											1
Penfield				· · · · · · · · · · · · · · · · · · ·					303.22-2				C
Pesotum		- Nor		2									2
Philo	15	4	4	3									26
Rantoul	65	70	54	30				1					219
Royal	j												C
Sadorus		1	3	4									8
Savoy	11	14	11	20									56
Seymour													C
Sidney	25		8	8							j î		41
St. Joseph	2	20	3	3									28
Thomasboro		12		2									14
Tolono	2	20	1	19							]		42
Urbana	34	50	44	50									178
Other/Unk	22	81	19	29									151
Total	288	376		311	0	. 0	. 0	0	. 0	0	0	0	
Total Unique													
Patients in FY	288	633	836	1068									
Education													
Contacts	453	1319	1656	1360								[	4788

Invoice Number:	1702
Date of Invoice:	March 28, 2017
Billing Period:	February-17

To:

Champaign County Public Health Department 1776 East Washington Street Urbana, Illinois 61802

#### For the Following Expenses:

533.07 Professional Services - LHPG Communicable Disease	\$ 4,145.66
533.07 Professional Services - LHPG Disease Intervention	\$ 4,975.25
533.07 Professional Services - LHPG Tuberculosis	\$ 4,512.91
533.07 Professional Services - LHPG Food	\$ 19,150.18
533.07 Professional Services - LHPG Water	\$ 4,810.92
533.07 Professional Services - LHPG Sewage	\$ 5,170.00
533.07 Professional Services - Administration	\$ 12,113.58
533.07 Professional Services - PHEP Grant	\$ 6,123,41
533.07 Professional Services - TFC Grant	\$
533.07 Professional Services - Vector Surveillance & Control Grant	\$ -
533.07 Professional Services - Ebola Grant	\$ 0.44
533.07 Professional Services – Summer Food Inspection Grant	\$ -
533.07 Professional Services - Smoke-Free IL Citation Fee Reimb.	\$ -
533.07 Professional Services - County Well Water Testing	\$ 177.42
Total Amount Due to CUPHD per Contract	\$ 61,179.77

# CERTIFICATION:

I hereby certify that the amounts billed above agree with the approved budget; that appropriate purchasing procedures have been followed, and that reimbursement has not previously been requested or received.

Supe LE & Authorized Agency Official

Invoice Number:	1703	
Date of Invoice:	April 24, 2017	
Billing Period:	March-17	

To:

Champaign County Public Health Department 1776 East Washington Street Urbana, Illinois 61802

#### For the Following Expenses:

533.07 Professional Services - LHPG Communicable Disease	\$ 4,145.66
533.07 Professional Services - LHPG Disease Intervention	\$ 4,975.25
533.07 Professional Services - LHPG Tuberculosis	\$ 4,512.91
533.07 Professional Services - LHPG Food	\$ 19,150,18
533.07 Professional Services ~ LHPG Water	\$ 4,810.92
533.07 Professional Services - LHPG Sewage	\$ 5,170.00
533.07 Professional Services - Administration	\$ 12,113.58
533.07 Professional Services - PHEP Grant	\$ 4,902.71
533.07 Professional Services - TFC Grant	\$ 25,793.99
533.07 Professional Services - Vector Surveillance & Control Grant	\$ -
533.07 Professional Services – Ebola Grant	\$ 398,59
533.07 Professional Services - Summer Food Inspection Grant	\$
533.07 Professional Services - Smoke-Free IL Citation Fee Reimb.	\$ -
533.07 Professional Services - County Well Water Testing	\$ 72.75
Total Amount Due to CUPHD per Contract	\$ 86,046.54

# CERTIFICATION:

I hereby certify that the amounts billed above agree with the approved budget; that appropriate purchasing procedures have been followed, and that reimbursement has not previously been requested or received.

WE STIMPE Authorized Agency Official

Invoice Number:	1704
Date of Invoice:	May 16, 2017
Billing Period:	April-17

To:

Champaign County Public Health Department 1776 East Washington Street Urbana, Illinois 61802

## For the Following Expenses:

533.07 Professional Services - LHPG Communicable Disease	\$ 4,145.66
533.07 Professional Services - LHPG Disease Intervention	\$ 4,975.25
533.07 Professional Services - LHPG Tuberculosis	\$ 4,512,91
533.07 Professional Services - LHPG Food	\$ 19,150.18
533.07 Professional Services - LHPG Water	\$ 4,810.92
533.07 Professional Services - LHPG Sewage	\$ 5,170.00
533.07 Professional Services - Administration	\$ 12,113.58
533.07 Professional Services - PHEP Grant	\$ 6,692.44
533.07 Professional Services - TFC Grant	\$ -
533.07 Professional Services - Vector Surveillance & Control Grant	\$ -
533.07 Professional Services - Ebola Grant	\$ 1,238.33
533.07 Professional Services - Summer Food Inspection Grant	\$ -
533.07 Professional Services - Smoke-Free IL Citation Fee Reimb.	\$ -
533.07 Professional Services - County Well Water Testing	\$ 134.24
Total Amount Due to CUPHD per Contract	\$ 62,943.51

#### CERTIFICATION:

I hereby certify that the amounts billed above agree with the approved budget; that appropriate purchasing procedures have been followed, and that reimbursement has not previously been requested or received.

U Authorized Agency Official

#### AGREEMENT BETWEEN THE CHAMPAIGN-URBANA PUBLIC HEALTH DISTRICT AND THE COUNTY OF CHAMPAIGN AND CHAMPAIGN COUNTY HEALTH DEPARTMENT FOR THE PROVISION OF PUBLIC HEALTH SERVICES BY THE CHAMPAIGN-URBANA PUBLIC HEALTH DISTRICT TO THE CHAMPAIGN COUNTY HEALTH DEPARTMENT

This Agreement is made between the Champaign-Urbana Public Health District and the County of Champaign and Champaign County Health Department pursuant to the authority granted by their respective governing bodies in consideration of the following mutual covenants and conditions:

1. This Agreement is made pursuant to the authority granted by the governing bodies of each party and to the provisions of the Intergovernmental Cooperation Act, 5 ILCS 220/1, et seq., specifically paragraphs 220/3 and 220/5; the Public Health District Act, 70 ILCS 905/0.01, et seq., and specifically paragraph 905/17(11); the Counties Code, 55 ILCS 5/1-1001, et seq., and specifically paragraphs 5/5-1005 and 5/5-25013(B)5; and the Illinois Constitution of 1970, Article VII, Section 10.

2. The purpose of this Agreement is for the Champaign-Urbana Public Health District, hereinafter called the Public Health District, to provide for the Champaign County Health Department, hereinafter called the County Health Department, certain public health services which the County of Champaign, hereinafter called the County, is authorized to provide through the County Health Department created under the provisions of 55 ILCS 5/5-25001, et seq.

3. The Public Health District will provide advice and guidance to the County Health Department with respect to the programs set forth in this Agreement.

4. The Public Health District will perform the activities necessary to maintain the status of the County Health Department as a Certified Local Health Department pursuant to 77 Ill.Adm.Code [Illinois Administrative Code] 600, as set forth in paragraph 5.

5. The Public Health District will provide public health services for the following programs which are mandatory programs for a local health department to receive a Local Health Protection Grant pursuant to 77 Ill.Adm.Code 615, Local Health Protection Grant Rules, or such other mandatory programs as the Illinois Department of Public Health may from time to time require. These programs are a required part of this Agreement.

- a. Infectious Diseases Control Program
- b. Food Protection
- c. Private Sewage Disposal
- d. Potable Water Supply

6. a. With respect to the Infectious Diseases Control Program the Public Health District will conduct activities for the control of infectious diseases in accordance with the program standards set forth in 77 Ill.Admin.Code 615.300, Local Health Protection Grant Rules; 77 Ill.Admin.Code 690, Control of Communicable Diseases Code; 77 Ill.Admin.Code 693, Control of Sexually Transmissible Diseases Code; 77 Ill.Admin.Code 696,

Control of Tuberculosis Code; and 77 Ill.Admin.Code 697, AIDS Confidentiality and Testing Code.

31

b. The Public Health District is authorized to include at its discretion any or all of the immunizations recommended by the Advisory Committee on Immunization Practices for the Centers for Disease Control and Prevention which are in addition to immunizations required by the regulations set forth in section 6-a.

7. a. The County has adopted and will maintain in force an ordinance adopting the Food Service Sanitation Code, 77 Ill.Admin.Code 750, and the Retail Food Store Sanitation Code, 77 Ill.Admin.Code 760. With respect to the Food Protection program the Public Health District will conduct activities as follows in accordance with the program standards set forth in 77 Ill.Admin.Code 750, Food Services Sanitation Code; 77 Ill.Admin.Code 760, Retail Food Store Sanitation Code; and 77 Ill.Admin.Code 615.310, Local Health Protection Grant Rules.

b. The Public Health District will furnish to the County Health Department a monthly summary of inspections performed and permits issued under this program.

c. The Public Health District will conduct educational seminars periodically as needed for food service facilities and retail food stores.

з

d. The Public Health District will conduct inspection activities and other activities and issue permits and take such other action as it considers appropriate under the Food Service Sanitation Code and the Retail Food Store Sanitation Code.

8. a. The County has adopted and will maintain in force an ordinance adopting the Private Sewage Disposal Code, 77 Ill.Admin.Code 905. With respect to the Private Sewage Disposal program the Public Health District will conduct activities as follows in accordance with the program standards set forth in 77 Ill.Admin.Code 905, Private Sewage Disposal Code; 77 Ill.Admin.Code 900, Drinking Water Systems Code; 77 Ill.Admin.Code 920, Illinois Water Well Construction Code; 77 Ill.Admin.Code 925, Illinois Water Well Pump Installation Code; 77 Ill.Admin.Code 930, Surface Source Water Treatment Code; and 77 Ill.Admin.Code 895, Public Area Sanitary Practice Code.

b. The Public Health District will conduct inspections of sewage disposal facilities at such times as it considers appropriate.

c. The Public Health District will conduct inspection activities and other activities and issue permits and take such action as it considers appropriate under the Private Sewage Disposal Licensing Act, 225 ILCS 225/1, et seq.

9. a. The County has adopted and will maintain in force an ordinance adopting the Illinois Water Well Construction Code,

77 Ill.Admin.Code 920, and the Illinois Water Well Pump Installation Code, 77 Ill.Admin.Code 925. With respect to the Potable Water Supply program the Public Health District will conduct activities as follows in accordance with program standards set forth in 77 Ill.Admin.Code 920, Illinois Water Well Construction Code; 77 Ill.Admin.Code 925, Illinois Water Well Pump Installation Code.

b. The Public Health District will conduct inspection activities and other activities and issue permits and take such other action as it considers appropriate under the Groundwater Protection Act, 415 ILCS 55/9, and the Drinking Water Systems Code, 77 Ill.Admin.Code 900; the Illinois Water Well Construction Code, 415 ILCS 30, and related Code, 77 Ill.Admin.Code 920; the Illinois Water Well Pump Installation Code, 415 ILCS 35, and related Code, 77 Ill.Admin.Code 925; and the general powers of the Illinois Department of Public Health as they relate to water supply, 20 ILCS 2305/2; the Surface Water Treatment Code, 77 Ill.Admin.Code 930; and the Public Area Sanitary Practice Code, 77 Ill.Admin.Code 895.

10. The Champaign County Board will adopt and maintain in force ordinances adopting such additional Codes as the Illinois Department of Public Health requires or from time to time may require.

11. The County Board of Health Department must approve any new grant agreements for programs not presently being provided

to the County Health Department by the Public Health District as outlined in Appendix A made on behalf of the County Health Department by the Public Health District as may arise from time to time, which are within the lawful authority of the County Health Department to administer. The Public Health District will not commit to receive funds or provide services for new programs or new activities on behalf of the County Health Department without prior approval of the County Board of Health. The Public Health District will include in the information to be presented to the County Board of Health as to these public or private grant funded programs an accounting as to how the funds from the said grant funded programs are to be allocated between the Public Health District and the County Health Department if the programs are joint applications on behalf of the Public Health District and the County Health Department.

12. The Public Health District will on an annual basis submit to the County Board of Health or its designated committee a proposed budget for the services to be rendered to the County Health Department. The said budget will include a list of proposed activities and programs to be conducted on behalf of the County Health Department. The said budget and list of proposed activities will be submitted to the County Board of Health no later than the August County Board of Health Budget Committee meeting. The budget will follow the Champaign County budget format and will specifically delineate all expected revenues and expenditures for the County Health Department

6

during its fiscal year which said fiscal year is January 1 through December 31. The parties acknowledge that any of the programs or activities agreed upon by them may be terminated because of funding cuts from the federal or state government; however, aside from programs or activities which are terminated as a result of the said funding cuts, any of the programs or activities agreed upon by the parties may be terminated only by the mutual written agreement of the parties.

13. All Codes within the Illinois Administrative Code which the County is to adopt by ordinance under this Agreement also will contain such enforcement provisions and other provisions as required by the Illinois Administrative Code. Such ordinances will provide that they are effective in the geographical area in which the County Health Department has jurisdiction.

14. Under the provisions of the Counties Code, 55 ILCS 5/5-25013(A)10, and of 77 Ill.Admin.Code 600.300, the County Health Department is required to appoint a medical health officer as the executive officer or to appoint a public health administrator for the County Health Department. For that purpose the County Board of Health designates the public health administrator of the Public Health District as such public health administrator for the County Health Department. It will be the responsibility of the Public Health District to require its public health administrator to maintain a status of being qualified as the public health administrator. Decisions

7

regarding the public health administrator are solely within the authority of the Board of Health of the Public Health District. However, the County Health Department may complete a peer review evaluation of the public health administrator of the Public Health District each year or assist the Board of Health of the Public Health District in its evaluation of the Public Health Administrator as requested by the Board of Health of the Public Health District in any manner agreed upon by the County Board of Health and the Board of Health of the Public Health District. 36

15. The Public Health District is providing public health services to the County Health Department pursuant to the provisions of this Agreement. All parties acknowledge the following:

a. The Public Health District has complete control over its internal operations.

b. All personnel of the Public Health District
 performing services under this Agreement are employees of the
 Public Health District for all purposes related to this
 Agreement.

c. The Public Health District will be responsible for and will have full control over any financial audits or reports required by applicable law or any funding grantor concerning its operations related to this Agreement.

d. It is the responsibility of the Public Health District and not of the County or the County Health Department to require the said employees providing services under this Agreement to maintain any required qualifications. 37

16. In addition to the mandatory programs set forth in sections 4 through 9, during each year of this Agreement, the County Board of Health and the Board of Health of the Public Health District by agreement will select the other programs to be performed by the Public Health District for the County Health Department upon submission of a proposed budget by the Public Health District to the County Board of Health. The County Health Department will then pay for all programs on a monthly basis in a sum equivalent to one-twelfth of the monies due for the budget year to the Public Health District, as more specifically set forth in Appendix B. The Public Health District will present an invoice to the Champaign County Administrator within 30 days after the end of each month for the compensation due for the services provided by the Public Health District under this Agreement. Each invoice will be paid within 14 days after receipt of the invoice by the Champaign County Administrator.

17. All inspection and permit fees and other fees paid in relation to the public health services under this Agreement will be paid to the County. The Public Health District will have all

payers make checks payable to the "Champaign County Health Department."

38

18. All administrative records created or maintained by the Public Health District pursuant to this Agreement will be the joint records of the Public Health District and the County Health Department, and will be maintained by the Public Health District at its main office, or such other office as agreed upon by the parties. The Public Health District will furnish to the County Health Department or the County Board of Health such records and reports as are required to be provided by this Agreement.

19. The County Health Department will have reasonable access to those books and records of the Public Health District as are reasonably necessary to review performance and costs under this Agreement. The County Board of Health will designate from time to time a person from the County Board of Health or a County Health Department employee to perform this activity for the County Health Department. It is not the intent of this section to permit any member of the County Health Department to examine such records at the discretion of such member but only as authorized by the County Board of Health pursuant to this section.

20. The services to be provided by the Public Health District will be provided at its existing main facility in Champaign, Illinois, and at such other locations as the Public

Health District will determine. The parties may agree to the provision of selected services at additional locations with the additional expenses being reimbursed by the County Health Department to the Public Health District.

21. a. For all durable equipment, such as desks, chairs, computers, printers, which the Public Health District in its sole discretion determines that it requires for the purpose of performing its duties under this Agreement, the Public Health District will provide to the County or its County Health Department from time to time in writing a designation of the specific items required, except that prior approval by the County Health Department is required for any item costing in excess of \$2,000.00. It will be the responsibility of the County or the County Health Department to purchase promptly at the sole expense of the County or the County Health Department each such item and to have each such item delivered to the location specified by the Public Health District.

b. It will be the responsibility of the County or the County Health Department to pay for such maintenance and repair of each item as the Public Health District determines is required.

c. Upon termination of this Agreement by expiration or otherwise, or upon direction by the Public Health District, whichever occurs first, the County Health Department will remove such equipment and any remaining equipment acquired under prior

11

agreements from the premises of the Public Health District, whereupon the equipment will be deemed to be the property of the County Health Department. In the event of termination of any of the non-mandatory programs or activities as have been agreed upon by the parties, the County Health Department may recover at that time any such durable equipment which was used exclusively for any such programs or activities being terminated.

d. All equipment acquired other than under prior agreements or under subsection a of this section of this Agreement and all supplies acquired by the Public Health District for the purpose of performing its duties under this Agreement are the property of the Public Health District.

22. The Public Health District will have the County, the County Board of Health, and the County Health Department named as an additional insured on the applicable insurance policies of the Public Health District with respect to services provided under this Agreement.

23. The Public Health District may terminate this Agreement by approval of its governing body upon 12 months notice in writing to the County and the County Board of Health.

24. The County Board of Health may terminate this Agreement by approval of both the Champaign County Board and of the County Board of Health upon 12 months notice in writing to the Public Health District.

12

25. This Agreement may be amended at any time upon such terms as the parties may agree by the addition, deletion or modification of any one or more programs or in any other manner except that none of the programs identified as mandatory programs may be deleted other than by termination of this Agreement. Except as set forth in Section 11, this Agreement may be amended only by an agreement in writing authorized by the governing body of each party to this Agreement. 41

26. This Agreement will be in effect for the period beginning December 1, 2013, and ending at the end of the day on December 31, 2018, unless sooner terminated as provided herein. The first year of the contract will be the period December 1, 2013, through December 31, 2014. Thereafter the contract year will be the period January 1 through December 31 of each calendar year.

27. The Public Health District will not be liable for failure to perform any part of this Agreement where such failure is due to fire, flood, power outages, strikes, labor troubles or other industrial disturbances, inevitable accidents, war (declared or undeclared), acts of terror, embargoes, blockages, legal restrictions, governmental regulations or orders, riots, insurrections, pandemic, weather or any other cause beyond the control of the Public Health District.

28. The foregoing constitutes the entire agreement and no statement or representation in any form made before, on or after

the dates of execution of this Agreement will be binding upon any party hereto.

CHAMPAIGN-URBANA PUBLIC HEALTH DISTRICT

By: MICHELLE L. MAYOL Chair, Board of Health 2 -13 Date:

By: ANDREW QUARNSTROM Member, Board of Health

Date:

By: ALAN KURTZ County Board Chair Date: ATTEST: GORDA HULTEN County Clerk and Ex-Officio Clerk of the County Board Date:

COUNTY OF CHAMPAIGN

CHAMPAIGN COUNTY HEALTH DEPARTMENT

B KRISTA JONES, D N.

President, Board of Health

Date: 10 28 elus an

ATTEST: JOHN A. PETERSON, M.D. Secretary

Date: 10 28

APPENDIX A

The following environmental health services supplement the Local Health Protection Grant environmental health programs.

A. Community surveillance, education and prevention to prevent mosquito-borne viruses including West Nile virus.

1. Performance of environmental surveillance, public information, human case investigation and prevention of mosquito-borne diseases such as West Nile viral encephalitis and other vector-borne diseases. These activities are funded by an Illinois Department of Public Health [IDPH] grant to the County Health Department.

2. The Public Health District presently is operating under the Intergovernmental Agreement between the Champaign-Urbana Public Health District, the City of Champaign, the City of Urbana and the Village of Savoy for the Culex Mosquito Prevention Program effective April 1, 2011. The Village of Savoy is participating in this program at no expense to the Champaign County Public Health Department. The Village of Savoy is paying for its participation in this program.

B. Radon test kit distribution and community education to promote radon awareness and mitigation. These activities are funded by a grant from the Illinois Emergency Management Agency to the Public Health District.

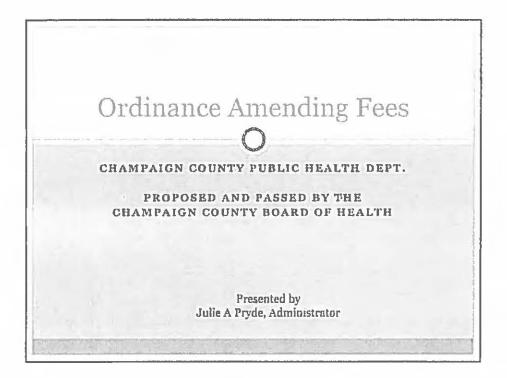
C. Perform services within the county jurisdiction pursuant to the grant agreements for lead risk assessments for lead hazards when there is a child with an elevated blood level and the tanning program and the summer food program. These services are funded by IDPH grants to the Public Health District.

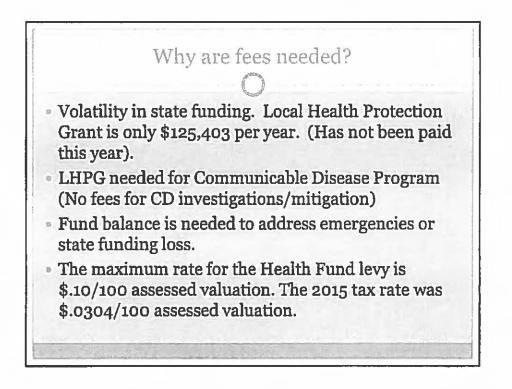
D. Well water testing for non-valid public health significance [i.e., for any reason other than a reason for which testing is required under the potable water supply program standard], as interpreted by IDPH, is a fee-for-service program. Interpretation and dissemination of laboratory test results for coliform bacteria and for nitrate concentration from either the IDPH laboratory or the Illinois Department of Agriculture [IDOA] laboratory will be performed. Fees shall be paid according to the fee schedules and payments will be made to the Champaign County Public Health Department.

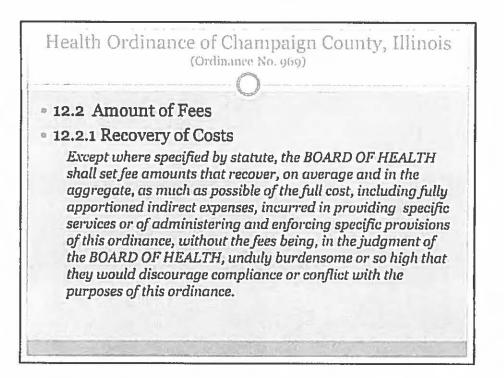
# Information Memorandum

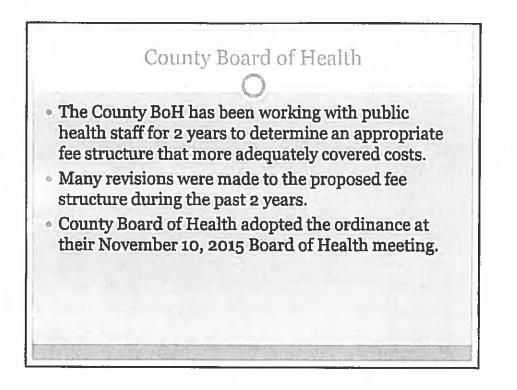
Champaign County Board of Health
Jim Roberts
Director of Environmental Health, Champaign-Urbana Public Health District
Status of an Ordinance Amending Fees under the Health Ordinance of
Champaign County
June 5, 2017

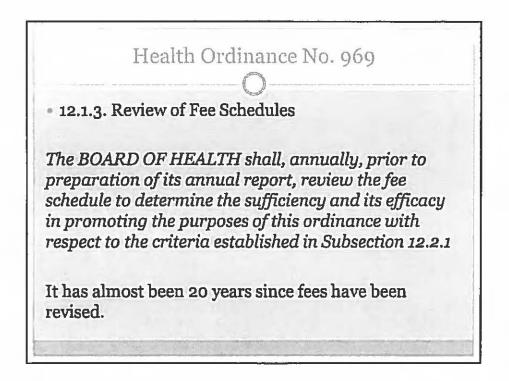
- After the March 14, 2017 County Board Committee of the Whole (COW)
  - Submitted questions and Champaign-Urbana Public Health District (CUPHD) staff responses (see attached).
- May 9, 2017 County Board COW
  - CUPHD Public Health Administrator: PowerPoint presentation (see attached).
  - https://www.youtube.com/watch?v=reX7a75y1MA
- Discussion of alternative fee structure and fees.
- Consider amending Ordinance No. 975 which is AN ORDINANCE ESTABLISHING FEES UNDER THE HEALTH ORDINANCE OF CHAMPAIGN COUNTY.

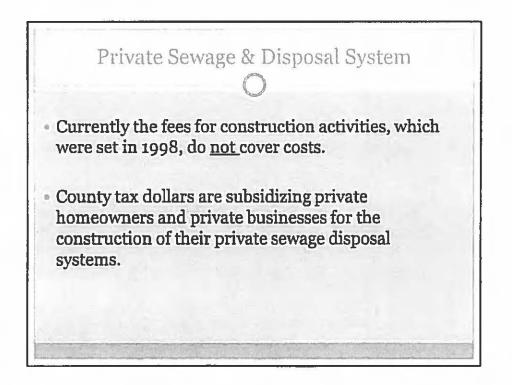








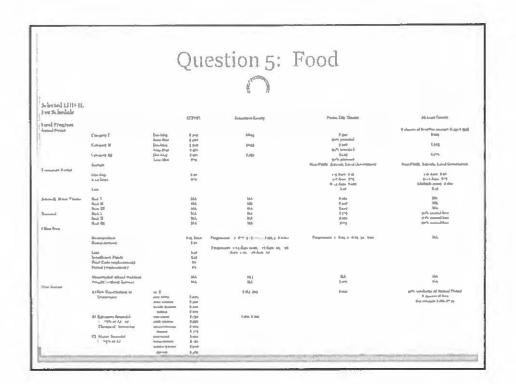




	~~ ·	lestion 3	
		0	
County Board of Health Proposed Budgets	5-Vear Average	Notes	Propassi Fee
(ppendie li		Submitted with our b Sacal your budget FY11-FY23	
wel Pullbane Permit HURDEPLA	8574 34	for distinction made for block Laterpoor characteristics	Varies with Mak Category It also
Int Temperary Premie FURMULLA	\$8% ( )	Combined for profit and non-for-profit temporary permits	For-pulltonly: an change in 1998 for
net Per FT/Summal Inspectors (ViRMI'LA	84.00.71	Renstane lose per finas	tacladed to permit for
and Pert Servante Permit Located \$10834118.5	Fac3 #9		Similarial - \$450 (includes 3
and the Senage Inspecting MIRAULA	\$20.00		in-portions) Included in above fee
and Iver Well Personal Lawrand IT MARIES.	5403.65		Hanislentus) = 5.400 (inclusion 2 inspections)
int for Abandoned Well Smith PORTUGATION	LRIN 53	Nohu	No feet no change from 1998

£ .	nconon	5: Private S	rewage	
		-0		
		Carl		
Activity	(TTIR)	bis La out Country	Poorsa (Leasty	Singstman Congli
Intellerment plot series.				
e ur bitu	Balauroi	Chiames	8 pag 2	L'alamon
Earl bar anna pa	Field .	1 Julianus	n12 han, 89 per bit	Ustama
Parate program despressives protecting and a second s				
Land spoleston of enoperators	No charge	1 hlaren	1 stores	Cabama
Burnge brahty magazimu	No thorp	Ebboune	1 alarra	R alaana
I have the state of the second second second	N- sharp	Endonen	\$3-parms	( blanes
Completed services	Me cherge	\$} <del>}</del>	1 starse	Unione
Control terroligisticae	Musehar ge	1 blasma	B addressed	Valdente
Pro-on arms gr dispatial availous				
Conservation permit is property and	8 dives	but drate shad to begin	B. Anno	1919
Vynganny	8 m-1	Das r herps	875	Unknow
Convertinence per la desenio en	Six charge	But charge	Sin that p	Northunge
		<ol> <li>Lated for data manual by synamic scampularities</li> </ol>		
Additional Sound Astrophys.			٠	
السدوم عم بمحجط الإرجاعة مستقلامه				
mini territat angulandi an	hims	62%	8:24	linew

Olle	stion	5: Potable '	Water	
Luci	ocioir	9. I OUIDIC	TYLLLI	
Activity	GTHD	Hel enn Connty	Protia County	Sensemen (Smith)
Leature article and realized and the least sector in the sector of the sector is the sector of the sector is the sector of the s				
sampling				
Valid gealife townth some first over \$12.2 over, holes a piece, how	Nothern	La chata	for charge	No observer
Althor presents. That has manades a stal ten unit forthform and	l en	i.to	815	1.8
Induce of almost super wells and closed large wells	Ale a hat me	bis allower	An a barrer	Perchanter
( printered	fie there	Saucherge	\$72	facts a feature
Consideration and released	Nose harpy	2-o + Barran	free p hearings	Aller theorym
hart will				
Conservations permit (12. Batter)	500	g mag	Terms	Bupper
Surgertung	0 or mi	Jim theory	frie a barryp	8,905
Chevrol Surge and B				
Countrarium present (BL-Fishe)	Bartin I + Gand	the st (a 3 hours balan) + 0.94 g (in some of to )	Raud + Aut prv barv bais	twaste teal
Agespers Sensitive Manualizational	94 grs	his tharp	P-a s he for	1.673
hap-rine Ann midrated	4. june	his charge	fan timerge	Seco
Kan commonity, transferst networpplace (MC33)				
Revenued field temper terms	Dis charge	3-s sharp	No that p	bio change
Shanners reprind ware series	Bie ( burge	dim + burge	bin « həyrgə	birelarge
Additional Local Artisteen				
to addition to 11 (T2) Journal on entered untition for				
orgislautum	Naptes	2 gp	Sieten	Bin office
Reason Barress and a located lange spectrum part branes in	843	1:02	ji A	263
Lonal foody of outer channel here evolution	KA.	20 b 40 B	3LA	XA
Automotive languages was a your underes that we are at			12/17/2	W1
Arg Swang	NL 1	3,9	8.5	X.L Nome
S.T.S. Sineste-Nurnie leaders + temperitees for	None	Hanna	0-25	Profes
Construction of Installation without opposed	phases			



Information for the Champaign County Board Committee of the Whole Regarding Proposed Fee Increases for Champaign County Public Health Department

Responses are based upon questions submitted by the County Board at the previous Committee of the Whole

Submitted by Julie A Pryde, Administrator ipryde@c-uphd.org 217.531.5369

From: Sent: To: Subject: Julie Pryde Wednesday, March 15, 2017 2:28 PM Jim Roberts FW: Information requested at COW

From: Pattsl Petrie [mailto:pattsi2@gmail.com] Sent: Wednesday, March 15, 2017 2:28 PM To: Julie Pryde Subject: Re: Information requested at COW

I believe the following is what is requested:

1. Matrix showing former and suggested new fees.

2. Matrix showing what former fees increased by the CPI over the period of time would be.

3. Matrix showing the amount to increase the fees recommended by the consultant.

5. Matrix showing the claimed comparable entities, along with size of communities/counties; structure of county health department; number of entities to which fees apply. There of the comparibles are in other states so have different statutes plus are situated differently geographically. None of the comparables are exactly like Champaign County Health Board so the value of them is compromised.

6.. Matrix showing how many entities to which the fees apply already exist in the county.

7. Information as to how fee increases will be handled in the years to come.

8. Explanation as to why the reserve is such a high percentage to better understand the need for any increases. The county reserve is only 13%. CB members were appalled at the high reserve percentage related to the high percentage fee increases requested.

P2

On Wed, Mar 15, 2017 at 1:07 PM, Julie Pryde < pryde@c-uphd.org> wrote:

Is there a list of everything that they wanted?

From:	Jim Roberts
Sent:	Friday, March 17, 2017 1:59 PM
То:	Pius Weibel (cpiusweibel@hotmail.com)
Cc:	Krista Jones (kjones29@illinois.edu); Julie Pryde
Subject:	Information requested at COW_question 1

1. Matrix showing former and suggested new fees.

- A. Although not in a matrix form the current (former) fees are in the strike-through copy of the existing ordinance establishing fees (No. 975) (agenda packet pages 24-26), while the suggested fees are in the amending ordinance (agenda packet pages 27-32) in the 3/14/17 COW's meeting packet <a href="http://www.co.champaign.il.us/CountyBoard/Committee">http://www.co.champaign.il.us/CountyBoard/Committee</a> Of The Whole/2017/170314 Meeting /170314agendafull.pdf.
- B. Background: During County Board of Health meetings and discussion with the Assistant State's Attorney, it was mentioned on how the appearance and formatting of the amending ordinance should be improved from ordinance No. 975; hence, each program's fee schedule appears as a table. Also, the suggested tables now list the Local Health Protection Grant required activities and other activities (primarily in the food program) that have no local fees.
- C. The County Board of Health reviewed these draft tables to compare program fee structure and fees. From August 16, 2016 (http://www.co.champaign.il.us/BoardofHealth/Meetings/2016/160816 Meeting/160816agendafull.pdf):

Private Sewage Disposal Program	CCPHD Current	Proposed
Activitles		
Complaint investigations	No charge	No charge
Consultation and education (office or on-site)	No charge	No charge
Pumping Contractor Activities		
Complaint investigation	No charge	No charge
Hauling equipment Inspection	No charge	No charge
Land application site inspection	No charge	No charge
Storage facility inspection	No charge	No charge
Construction Activities		
Construction permit with inspections (maximum 2 on-site visits)		
Residential	\$200	\$450
Non-residential 1-500 gallons/day (GPD)	\$200	\$600
Non-residential 501-1500 GPD	\$200	\$750
Non-residential 1501+ GPD	\$200	\$900
Additional required inspection	No charge	\$150
Construction or operation without applicable permit	None	2 x construction permit with inspection or repair fee
Repair/replacement of a single component (construction permit with 1 inspection)	\$200	\$300
Variance	\$200	\$200
Subdivision Plat Review		
1-10 lots	\$200	\$200
Each lot over 10	\$15/lot	\$15/lot

Private Sewage Disposal Program (page 68)

Potable Water Supply Program (page 67)

Potable Water Supply Program	CCPHD Current	Proposed
Water well construction		
Construction permit (IL Statue)	\$100	\$100
Inspection (Maximum 2 on-site visits)	\$100	\$300
Water well sampling		
Valid public health significance (ILLness, Infant, New, Investigation)	No charge	No charge
Other requests: \$49 for sampling and testing (coliform only)	\$49	\$49
Closed loop well construction		
Construction permit (IL Code)		
1-10 bare holes (per bare hole after 10)	\$100 (+ \$10)	\$100 (+ \$10)
InspectionResidential	\$150	\$150
InspectionNon-residential	\$300	\$300
Non-community; transient water supplies (NCTS)		
Biennial field inspection	No charge	No charge
Monitoring required water testing	No charge	No charge
Other		
Additional required inspection	None	\$150
Complaint investigations	No charge	No charge
Consultation or education (office or on-site)	No charge	No charge
Construction or installation without approved permit	None	2x permit & inspection fees
Sealing permit for abandoned water wells and closed loop wells	No charge	No charge
Variances	No charge	\$200

# Food Protection Program (without footnotes) (page 63)

Food ProgramCCPHD		Current	Proposed
Innual Operating Permit (AOP) 13.3		2006	
	Calegory 1		sq. h. 1 fee
		\$400	3-1000 \$600
		\$400	1001-3000 \$630
		\$100	>3000 5650
	Calegory II		sa ft 3 Fee
		\$100	1-1000 \$500
		5300	1001-3000 \$530
		\$300	>3000 \$5550
	Category III		sq.h. b Fee
		\$150	1-1000 \$150
		\$150	1001-3000 \$380
· · · · · · · · · · · · · · · · · · ·		\$150	>3000 \$400
Plan Review <sup>3-6</sup>		1998 sg.h.	sq. ft. <sup>8 s</sup> Fee
	New Construction <sup>1</sup>	50 1-100	1-1000 5200
		\$200 100 1000	1001 2000 5250
		\$100 1001-10.000	2001-1000 \$100
		\$400 10,001-50,000	1001-5000 5150
		\$500 > \$0.000	>3000 \$400
	Bemodel <sup>#</sup>	75% of New Construction is ft. fee	75% of New Construction to It. I
	Egy/prient replacement or finish repain*	Ho charge	No charge
	Construction/remodeling that begins before plans have been		
	subvatted and date stamped	Hone	2. Hew Construction so it fee
	Resubmitted or modified plans after plan accuratel	Nane	50% of New Construction sq.ft. I per each revision
	Afore that two plan revisions required for review and approval	None	50% of New Construction so It 4 per each revision
	More than two on-site scheduled load nispections	None	\$150 each moretion
-	Plan review consultations/follow-ups loffice or on-stel <sup>10</sup>	No churge	No charge
	Ran Review fee for Special Processes <sup>9</sup> with MACCP Part (per Special Process) as part of an AOP	Separate plan review Fee, separate AOP and AOP fee	\$100/hour in 15 minute increments; incorporate proces into AOP
Change of Ownership with Transitional Operating Permit <sup>1-14</sup>	Change of Ownership Application Submission	1998	
	Active status \$ 30 calendar days after effective date of		
	currenship change <sup>10</sup>	75% of New Construction	50% of AO2
	Active status > 30 calendar days after effective date of		
	ownershie charge <sup>1</sup>	75% of New Construction	Z1 AOP
Temporary Permit <sup>1</sup>		1953	
	One Day	550	\$50
	2-14 0 m	\$75	575
	Late Bess than 72 hours prior to day of event) application and/or fee submitted	\$25	\$50

	and the second		
Other Fees <sup>1</sup>			
	Correct on verification" after 2 + 5 ti (Follow-up Enforcement)	Rore	\$75 each visit
	Cottage Food Operation annual registration	None, does not apply	None, does not apply
	topection flotice posting incentive*	Stone - Voluntary (2314)	5230 reduct on
	tasufficient funds-Returned check	\$25	515
	Late payment of AOP	\$25	\$250
	Late return of AOP application for non-for-profit	non	\$10
	Late return of Alapar Violation Correction Form	None	STO/CUPHO business day
	He-Inspection (Follow up Enforcement)	\$25/hour	\$100
	Aerostatement lafter closure)	\$50	550
	Replacement of AOP (paper copy)	\$5	\$\$
	Replacement of Food Code (caper copy)	58 (2012)	\$0.02 per printed sage
	Vanance	None	\$200
No Charge Activities			
Complaint Investigation		2 2 S	No charge
Consultations			Ho charge
Correction Ventication <sup>19</sup> S 2 visits			No charge
Disaster Response			No charge
Enforcement Actions tensest senally an	n Chapter 11 of Health Drit names of Champa ps Chanto Into 35th		No charge
Food Salety Education		50	No charge
tiness Someilance and Investigation			No charge

Sincerely,

Jim Roberts, MS, LEHP Director of Environmental Health

Champaign-Urbana Public Health District 201 W. Kenyon Road Champaign, IL 61820

Phone: (217) 531-2909 Fax: (217) 373-7905 jroberts@c-uphd.org www.c-uphd.org



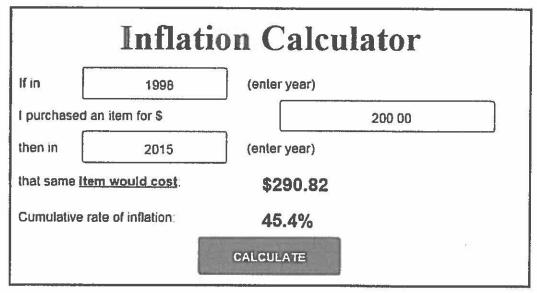


This message and any attachments are for the designated recipient only and may contain privileged, proprietary, or otherwise private or confidential information. If you have received it in error please notify the sender immediately and delete the original and any copies.

Any other use of the email or attachments by you are strictly prohibited.

From:	Jim Roberts
Sent:	Monday, March 20, 2017 10:15 AM
To:	Pius Weibel (cpiusweibel@hotmail.com)
Cc:	Julie Pryde; Krista Jones (kjones29@illinois.edu)
Subject:	Information requested at COW_question 2

Motrix showing what former fees increased by the CPI over the period of time would be.
 A. I used an inflation calculator, US Inflation Calculator (<u>http://www.usinflationcalculator.com/</u>), as it uses US government CPI data to adjust for inflation and calculate the cumulative inflation rate through a time period.
 B. For example:



C. County Board of Health, November 17, 2015; agenda packet, page 47; Private Sewage Program http://www.co.champaign.il.us/BoardofHealth/Meetings/2015/151117 Meeting/151117agendafull.pdf

Private Sewage Program			1
#7500	Current	Effective Date	Adjusted for Inflation*
Subdivision plat review			1
1-10 lots	\$200	1998	\$292
Each lot over 10	\$15/lot	1998	\$ 22/lot
Private sewage disposal system			
Construction permit combined with inspections	\$200	1998	\$292
Variances	\$200	1998	\$292
* Adjusted for Inflation (http://www.usinflationcalcul	ator.com/) 199	8->2015= 45.9%	

D. County Board of Health, March 15, 2016; agenda packet, page 66; Potable Water Supply Program <a href="http://www.co.champaign.il.us/BoardofHealth/Meetings/2016/160315">http://www.co.champaign.il.us/BoardofHealth/Meetings/2016/160315</a> Meeting/160315agendafull.pdf

Water Well				
		Current	Effective Date	Adjusted for Inflation*
Construction Permit	IL statue	\$100	1998	fixed by IL statue
Inspection Fee	Local fee	\$100	1998	\$146
Sealing Construction Permit			1	
& Inspection	Local fee	· No Charge	1998	No Charge

E. County Board of Health, March 15, 2016; agenda packet, page 50; Food Protection Program http://www.co.champaign.il.us/BoardofHealth/Meetings/2016/160315\_Meeting/160315agendafull.pdf

Food Program					
			Current	Effective Date	Adjusted for inflation <sup>2</sup>
Annual Ruma r Ull				t. K	
	Category i	Dec-May	\$400	2006	\$472
		June-Nov	\$200	2006	\$236
	Category II	Dec-May	5300	2005	\$354
		June-Nov	\$150	2005	5177
	Category III	Dec-May	\$150	2006	\$177
		June-Nov	\$75	2006	\$88
Despensity Permit #1138				1 5	and the second sec
	One Day		\$50	1998	\$73
	2-14 Days		\$75	1998	\$109
Altan Fu			En - as		
	Re-inspection		\$25/hour	1998	\$36
	Reinstatement		\$50	1998	573
	Late		525	1998	536
	Insufficient Funds		525	1998	\$36
	Food Code (replacement)		58	2012	58.29
	Permit (replacement)		\$5	1998	57
mitteden A135					
	A) New Construction or	100-1000	\$200	1998	\$292
	Conversion	1001-10000	\$300	1596	\$438
		10001-50000	\$400	1998	\$584
		> 50000	\$500	1998	\$729
	8) Extensive Remodel	100-1000	\$150	1998	\$219
	(>75% or A) or	1001-10000	\$225	1998	\$328
	Change of Ownership	10001-50000	\$300	1998	S438
		> 50000	\$375	1998	\$547
	C) Minor Remodel	100-1000	\$100	1998	\$146
	(<75% or A)	1001-10000	\$150	1998	S219
		10001-50000	\$200	1998	\$292
		> 50000	5250	1998	\$365

F. As the fees were calculated for inflation in 2015, please note the inflation calculation in 2017 for \$200 from 1998.

	Inflati	on Calcula	ator
If in	1998	(enter year)	
I purchased a	n item for \$		200 00
then in	2017	(enter year)	
that same iter	n would cost:	\$298.90	
Cumulative ra	te of inflation:	49.4%	
		CALCULATE	

Sincerely, Jim Roberts, MS, LEHP Director of Environmental Health

Champalgn-Urbana Public Health District 201 W. Kenyon Road Champalgn, IL 61820

Phone: (217) 531-2909 Fax: (217) 373-7905 <u>iroberts@c-uphd.org</u> <u>www.c-uphd.org</u>



( )

This message and any attachments are for the designated recipient only and may contain privileged, proprietary, or otherwise private or confidential information. If you have received it in error please notify the sender immediately and delete the original and any copies.

Any other use of the email or attachments by you are strictly prohibited.

# 1 and 2

"Matrix showing former and suggested fees" and "Matrix showing what former fees increased by the CPI over that time period would be" have been combined into the same table for each program:

- Private Sewage Disposal Program
- Potable Water Supply Program
- Food Protection Program

Private Sewage Disposal Program	Current Fee (1998)	Inflation (March 2017)	Proposed Fee
Cimplaint investigations	No fee		No fee
Consultation and education (office or on site)	No fee		Nu fee
Pumping Contractor Activities			
Complaint investigation	No fee		No fee
Hauling equipment inspection	No fee		No fee
Land application site inspection	No fee		No fee
Storage facility inspection	Nu fee		No fee
Construction Activities			
Construction permit with compliance inspection (maximum 2 on-site visits)	S200 (no maximium)	\$297.50	Distinguish between residential vs. non-residential; add system fire scale
Residential	No distinction		\$450
Non-residential 1-500 gallons/day (GPD)	No distinction		S600
Non-residential 501-1500 GPD	No distinction		\$750
Non-residential (SUL+ GPD	No distinction		59(0)
Additional compliance inspection	No category		\$150
Construction or operation without applicable permit	No calegory		2 x construction permit with inspection or repair/replacement fee
Repatt/replacement of a single component (construction permit with 1 inspection)	\$200	\$297.50	\$300
Variance	5200	\$297.50	5200
Subdivision Plat Review			
1-10 Ims	\$200	5297.50	5200
Each lot over III	SILVion	\$14.87/101	\$15/lot

Develop Manager Provide D			
Potable Water Supply Program	Current Fee	Inflation (March 2017)	Proposed Fee
Water Well Construction	1998		
Construction permit (Illinois statue)	\$100	Fixed by Statue	\$100
Compliance inspection (maximum 2 on-site visits)	S100 (no maximium)	\$148.75	\$300
Water Well Sampling	Dec. 2015		
Valid public health significance (illness, infant, new, or investigation)	No fee		No fee
Other requests: sampling and testing (coliform only)	\$49	\$50.51	\$49
Closed Loop Well Construction	Dec. 2015		
Construction permit (Illunois code)			
I-10 bare holes (+ per bare hale after 10)	\$100 (+ \$10)	Fixed by code	\$100 (+ \$10)
Compliance inspection-residential	\$150	\$154.61	\$150
Compliance inspectionnon-residential	\$300	\$309.23	\$300
Non-community Transient Water Supplies (NCTS)	\$50/year/supply Grant Revenue		
Biennial field inspection	No fee		No fee
Monitoring required water testing	No fee		No fee
Other			
Additional compliance inspection	No fee		\$150
Complaint investigations	No fee		No fee
Consultation or education (office or on-site)	No fee		No fee
Construction or installation without approved permit	No fee		2x permit with inspection fees
Scaling permit for abandoned water wells and closed loop wells	No fee		No fee
Variances	No fee		\$200

Food Protection Program	Effective Date	Initiation (March 2017)		Proposed Fee
Annual Operating Permit (AOP) 173	Dec. 2007			
	Category I		Cstegory I	sq. ft. <sup>1</sup>
	\$400	5464.30		1-1000 \$400
	\$400	\$464.30		1001-3000 S430
23. 2	5400	5464.30		>3000 \$450
	Category II		Category II	sq. ft. <sup>5</sup>
D	\$300	\$348.23		1-1000 \$300
	\$300	\$348.23		1001-3000 \$330
	\$300	5348.23		>3000 \$350
	Category #1		Category III	sq. ft. <sup>5</sup>
	\$150	5174.11		1-1008 \$150
	5150	5174.11		1001-3000 \$180
	\$150	\$174.11		>3000 \$200
Man Review J.4	Dec. 1998			sq. ft.3-4 Adjusting Ranges
	New Construction	n personal de la company. La la recenterada Noti	New Construction?	1-1000 \$200
	100-1000 5200	5297.50		1001-2000 \$250
· · · · · · · · · · · · · · · · · · ·	1001-10000 5300	\$446.25		2001-3000 \$300
	10001-50000 5400	\$595.00		3001-5000 \$350
	>50000 5500	5743 75		>5000 \$400
and the state of the	Extensive Remodel	75% of above	Remodel <sup>®</sup>	75% of New Construction sq. ft. fee
	No lee	757701 80510	Equipment replacement or finish repair*	Na fce
والمراجع المتعاد المتكرك المراجع والمراجع	ITUTEE		Construction/remodeling that begins before plans have been	The fee
	No fee		submitted and date stamped	2x New Construction sq. ft. fee
	NUTEE			
	No additional fee		Resubmitted or modified plans after plan approval	50% of New Construction sq. ft. fee per each re
	No additional fee		Nore than two plan revisions required for review and approval	50th of New Construction sq. ft. fee per each re
	No additional fee		More than two on-site scheduled final inspections	S150 each inspection
	Nofee	and the state of the	Plan review consultations/follow-ups (office or on-site)10	No fee
	Separate Category I Permit	*	Plan Review fee for Special Processes <sup>10</sup> with HACCP Plan (per	S100/hour in 15 minute increments; incorpor
	and Fee	\$464.30	Special Process) as part of an AOP	process into AOP
Femporary Permit <sup>1</sup>	Dec. 1998			
any for the second second	550	\$74.37	Une Day	\$50
	575	5111.56	2-14 Days	\$75
			Late (less than 72 hours prior to day of event) application and/or	
	\$25	537.19	fee submitted	\$50
Other Fees 3				
Shirel Fees-	No additional fee		Correction verification <sup>12</sup> after 2 vitus (follow-up enforcement)	S75 cach visit
	525	537.19	Insufficient funds-Returned check	\$35
	525	537.19	Late payment of AOP	\$250
	No lee	331.13	Late return of AOP application for non-for-profit	Sin
	No lee		Late return of Major Violation Correction Fatto	SINCUPHD husiness day
		627.10 ( hour	Re-inspection (follow-up enforcement)	5200
	\$25 / hour	\$37.19 / hour \$74.37	Reinstatement (after closure)	\$30
	\$50	57.44	Replacement of AOP (paper copy)	555
	\$5 \$0.05	57.44	Replacement of Food Code (paper copy)	S0.02 per printed page
	and the second sec	30.07		5200
	No fee		Variance	1
No Fee Activities	ļ			No fee
Complaint Investigation				No iee
Consultations				No lee
Correction Verification11 5 2 visits				A CONTRACTOR OF A CONTRACTOR OFTA CONTRACTOR O
				Nn fcc
Disaster Response				hts Con
				No fee No fee

Food Protection Program Footnotes

- 1 AOP is valid for 1 year from December 1st-November 30th.
- \* AOP fee prorated at 50% if AOP issued between June 1st and November 30th.
- <sup>3</sup> All fees are non-refundable except where allowed in Section 12.3 in Health Ordinance No. 969.
- <sup>4</sup> Does not include AOP and fee is valid for one (1) year from date received.
- <sup>5</sup> Sq. ft. = area under health permit, including but limited to kitchen, bar, wait/service stations, food/single service item storage, employee/public toilet rooms, mechanical merchandise area, & garbage storage.
- \* If mobile unit, then combine mobile + commissary area.
- <sup>7</sup> Includes facilities not previously permitted as a food establishment; previously permitted, but now an Inactive facility; or if a new additional permit is added to a currently permitted facility.
- Includes changes to an Active status food establishment to the physical space, finish surfaces, equipment addition, or equipment installation as a result in a change of menu, change in food preparation or service procedures, or change in equipment "footprint". It does not include redecorating, cosmetic refurbishing, or altering seating design.
- \* Equipment, finish surface, or infrastructure minor repair, service or maintenance; "like-for-like" equipment exchanges; and additions of minor equipment that require no installation or modification of existing fixtures (such as countertop "plug-in" equipment), equipment or finishes.
- 16 Limited to approval or disapproval and discussing solution options, but nu layout design.
- <sup>10</sup> As identified in the current FDA Food Model Code,
- 12 Of a procedure, equipment check, or items on the Major Violation Correction Form.
- <sup>13</sup> Except penalty in Chapter 11 of Health Ordinance of Champaign County, No. 969.

Subjects

Home

TOP PICKS

#### A to Z Index | FAQs | About BLS | Contact Us - Subscribe to E-mail Updates Follow Us \_\_\_\_ What's New | Release Calendar | Blog Search BLS.gov Economic Releases Beta Data Tools Publications Students

Databases, Tables & Calculators by Subject

**CPI Inflation Calculator** 

SERIES REPORT PUBLIE DATA API DISCONTINUED DATABASES FAQS SPECIAL HOTICES HORE SOURCES OF DATA

# **CPI Inflation Calculator**

\$ 200 00

in December 🗸 1999 🗸

has the same buying power as

### \$297.50

in March V 2017 V

Calculate

About this calculator

Mobile Browser? View full screen.

#### About the CPI Inflation Calculator

The CPI inflation calculator uses the average Consume: Price Index for a given calendar year. This data represents changes in prices of all goods and services purchased for consumption by urban households. This index value has been calculated every year since 1913. For the current year, the latest monthly index value is used.



Freedom of Information Act | Privacy & Security Statement - Disclaimers | Custamer Survey | Important Web Sile Notices

Page 1 of 7

GO

191

TOUT SIZE 3 2. PRINT SHARE ON IC HE I

3

-

"Matrix showing the amount to increase fees recommended by the consultant".

From:	Jim Roberts
Sent:	Tuesday, March 21, 2017 11:01 AM
To:	Pius Weibel (cpiusweibel@hotmail.com)
Cc:	Julie Pryde; Krista Jones (kjones29@illinois.edu)
Subject:	Information requested at COW_question 3

3. Matrix showing the amount to increase the fees recommended by the consultant.

A. In discussing a standalone local health department covering areas outside CUPHD jurisdiction, Robert J. Keller, a County Board of Health consultant, in his report (2010?) "Reformation for the Future" on page 21, stated, "The budget that was developed for the proposed standalone health department utilized revenue projections approximately in line with current budget figures. There would likely be a need to adjust fees upward in order to keep pace with incrementally rising costs."

http://www.co.champaign.il.us/BoardofHealth/pdfs/BOH\_Consulting\_Final\_Report.pdf

B. Although the consultant never gave any specific fee amounts, he developed a spreadsheet budget template (Attachment D in his report) that also used a FORMULA to calculate the cost per permit or inspection. This budget template, referred to as Appendix B in the Board of Health's budgets, was first used in FY2011 and submitted with the Board of Health's budgets. Per Deb Busey's recommendation this FORMULA calculation was discontinued starting in CY2016.

County Board of Health Proposed Budgets	S-Year Average	Notes	Proposed Fee
Append w E		Submitted with each fiscal year budget Fritz-Frits	
Cost Pultume Permit PORMULA	\$374.34	No distinction made for Nsk Category dassification	Varies with Risk Category & s.ze
Cost Temporary Permit PORMULA	5876.11	Combined for-profit and non-for-profit temporary permits	For-profit only- no change in 1998 fee
Cost PerFT/Seasonal Inspection FORMULA	\$440.71	Routine Inspections	ncluded in permit fee
Cast Per Sewage Permit I sue di PORMULA	S373.67	the state of the second se	Residential - \$450 (Includes 2 Inspections)
Cost PerSewage Inspection PORMULA	\$501.50		ncluded in above fee
Cost Per Well Permit Issued PD/PMULA	\$963.68		Residential - \$400 (includes 2 inspections)
Cost Per Abandoned Weil Sealed FORMULA	5818.53	No fee	No fee: no change from 1998

C. The Board of Health reviewed two years of FORMULA calculations in the private sewage disposal, potable water supply and food protection programs.

- County Board of Health, November 17, 2015; agenda packet, page 47; Private Sewage Program <a href="http://www.co.champaign.il.us/BoardofHealth/Meetings/2015/151117">http://www.co.champaign.il.us/BoardofHealth/Meetings/2015/151117</a> Meeting/151117agendafull.pdf Average cost per Sewage Permit Issued:
  - 0 Budget: CUPHD Budget Proposal Appendix B FORMULA: FY2013= \$997, FY2014 = \$ 1059; 2-year average = ~ \$1028
- County Board of Health, March 15, 2016; agenda packet, page 66; Potable Water Supply Program http://www.co.champaign.il.us/BoardofHealth/Meetings/2016/160315\_Meeting/160315agendafull.pdf
  - Past CUPHD Budget Proposal Appendia B Cost per Well Permit Issued FORMULA (FY2014 = ~ \$931; FY2015 = ~ \$945)
- County Board of Health, March 15, 2016; agenda packet, page 50; Food Protection Program http://www.co.champaign.il.us/BoardofHealth/Meetings/2016/160315 Meeting/160315agendafull.pdf

Sincerely,

Jim Roberts, MS, LEHP Director of Environmental Health

Champaign-Urbana Public Health District

4

\*:

There is no question listed.

From:	Jim Roberts
Sent:	Thursday, March 23, 2017 3:32 PM
To:	Pius Weibel (cpiusweibel@hotmail.com)
Cc:	Julie Pryde; Krista Jones (kjones29@illinois.edu)
Subject:	Information requested at COW_question 4

I do not have a question 4. Perhaps, it was numbered in error or deleted.

3. Matrix showing the amount to increase the fees recommended by the consultant. 5. Matrix showing

Jim Roberts, MS, LEHP Director of Environmental Health

Champaign-Urbana Public Health District 201 W. Kenyon Road Champaign, IL 61820

Phone: (217) 531-2909 Fax: (217) 373-7905 iroberts@c-uphd.org www.c-uphd.org







This message and any attachments are for the designated recipient only and may contain privileged, proprietary, or otherwise private or confidential information. If you have received it in error please notify the sender immediately and delete the original and any copies.

Any other use of the email or attachments by you are strictly prohibited.

"Matrix showing the claimed comparable entities, along with size of communities/counties; structure of county health department; number of entities to which fees apply.

# Which IL counties are used to compare with Champaign County?

#### http://www.news-gazette.com/news/local/2017-04-16/area-history-april-16-2017.html

In 2002, a survey of similarly sized Illinois counties showed that Champaign County's elected officials were the lowest paid. For example, the Champaign County clerk and treasurer made \$50,000, while those positions paid \$66,000 in Peoria County and \$63,000 in McLean County.

#### http://www.news-gazette.com/news/local/2003-12-20/salary-proposal-draws-ire.html

Busey sold a comparison of elected official salaries with eight other similarly sized counties in Illinois shows that the increases proposed are not excessive.

The rankings show that the circuit clerk, recorder, auditor and coroner in Champaign County currently rank sixth out of nine counties in salary. The Champaign County sheriff, county clerk and treasurer, however, rank third after the increases of two years ago.

The counties in question are Champaign, Songamon, Peorio, McLean, Rock Island, Tazewell, Macon, LaSalle and Kankakee.

From:	Jim Roberts
Sent:	Thursday, March 23, 2017 3:40 PM
То:	Pius Weibel (cpiusweibel@hotmail.com)
Cc:	Julie Pryde; Krista Jones (kjones29@illinois.edu)
Subject:	Information requested at COW_guestion 5
Attachments:	Large versions of core program tables IL counties_03152016.pdf

5. Matrix showing the claimed comparable entities, along with size of communities/counties; structure of county health department; number of entities to which fees apply. There of the comparibles are in other states so have different statutes plus are situated differently geographically, None of the comparables are exactly like Champaign County Health Board so the value of them is compromised.

- A. Comparisons were made with other counties in IL. Per Deb Busey's recommendation, McLean County, Peoria City/County, and Sangamon County were compared with CCPHD.
  - > Private Sewage Disposal Program

County Board of Health, November 17, 2015; page 48,

http://www.co.champaign.il.us/BoardofHealth/Meetings/2015/151117\_Meeting/151117agendafull.pdf

Activity	CCPHD	Milean County	Proria County	Sangamon County
Luber then plat review				
1 10 lens	\$100	Uninews	\$100	yanaa
Each lat over 10	\$157lot	Uningen	>15 lots. IS portist	Uninor
vivate sevage disaosal avalem pumping constactor	dates and second			
Land Espinost on Lite Inspection	Natharge	Usingen	the I make a	spisher h
Sterage fact by Inspection	No rhange	Uninsen	Uningen	Uninees
Haufing equipment interetion	No chaige	Uringen	tin Lasers	Untrawn
Compile with westiget day	Ka chanja	UALApon	Uninpurt	Littingers
Complete Investigations	No charge	Uningen	Uninews	Unknown
Priesta seurage disposal system				
Construction permit & Inspections	\$100	\$17+5145+ 5742 or 5191 *	\$100	\$197
Variances	5100	Ha charge	\$75	Unkapen
Consultations and inducation	Na charge	No churge	Hatharja	Ha thorp
		* Tatal for determined by system components		
Addational Local Activities				
In addition to 10PH Beams an atoms consistently ingoing the second s	Nane	\$276	\$5a	None

#### > Potable Water Supply Program

County Board of Health, March 15, 2016; page 67,

http://www.co.champaign.il.us/BoardofHealth/Meetings/2016/160315 Meeting/160315agendafull.pdf

Aciday	CCMO	Midgas County	Peorle County	Salaga men Collinty
Linting sand private or provide wither to pady inspection or sampling			and the second se	
Wald public tout th significancy Distance. Infant, New Sourcespicitum?	Alle Livery v	Ins Charge	Ins Children	No Chi Ti
Other preparate SAT for sampling and testing (rabbares only)	141	129	110	\$13
tabling of (1) protocold support play and the and once well)	MA CLATS	he sharpy	Neidlarge	Nedaye
Variances	Ne grange	He charge	in	He du Tr
Cansultation and education	ale charge	he charge	Ine sharpe	New Shill you
Alder well	2.9			
Carry martina germite (2). (History)	\$100	1100	\$100	\$100
N M3 9A	\$1.50	No sharpe	Prepharge	1320
Courd lans well				
Construction provid (1) Code)	\$103 (+ \$101	\$736 H 4 beau balest + \$183 Deservers of 151	\$100 + \$10 per bare bais	11011-110
Paper Instant Id	\$11.0	Ma khārpa	the charge	8175
insportion-item-syldential	1235	No Charge	Rathers	5275
has east much provident wat as any plan (hCTL)	ALAN			
Bernisi Bala tespeziana	He purge	the shares	be charge	Nocherty
Shee Randed 1 your of the Section	his shares	No things	hu shere e	86 (h) 76
Actional local Achiter				
in a defines to 1076 Revise, on annual contractor registration	None	510	Hane	Marry
Loc at holesortal downed loca system per transf	NA_	51J	MA	MA
Los a lande all entire classed long system	MA	1101	A A	HA
Automusic ferre and installing and makers the best state	RA	28.	NA	ца
NCTS: Nazyla-M Bria Lating + Inspection Fea	Nana	Harry	127	Manar
Construction or webbilition without sparses!	Hig Re		Literation in the second second	

> Food Protection Program

#### County Board of Health, March 15, 2016; page 52,

http://www.co.champaign.il.us/BoardoiHealth/Meetings/2016/160315\_Meeting/160315agendafull.pdf

Contraction of the local data		1	Che	Langunge George	Promi Crustandra	Malery Column
ood Program						
Antonia Pro-regel	1	-				B those a states there there at \$1,3 \$ 55 th
	Categore I	Date there	Land	Ma 1	j.em	110
		landia	1-000 514a		Adres proprieted	1
	Kategory II	349 44 54	Las	40	jim	5 5463
	- Control -	Lorgedbye	\$150	1	30'll garles to 4	
	Category ID	They Adap	81.94	4214	10H	1 STM
4		Spra-dim.	10		10% percented	
and a second	ter wat				Superiord as Superior, Superior Superiord	Angendrapid, Bellands, Labor Conversion
and the second						
	Lóne the		110		e-s days; bith	8 2 Maryle \$30
	12 34 Gent		10		a J sever \$J\$	3-18 days \$75
	14 See Sec. 1				8 14 Keyy \$100	bildenin event \$ 195
	Russe				1/15	18
dewall floorer bringer	Fire 1		-	194	\$454	jaa .
Contrast in the second second	Mul B		110		1100	44
C. C	max P		-		110	84
and the second secon			-	<b>BA</b>	1171	https://www.atmost fores
ið lænháf	Red (	-			010	1 1075. Switz of Poors
	Check B				nin .	Line served foot
The second s	(this (1)		1 Ma			
they loss				Bringteruder Laitt Delitta-Bill delten.	Propresson to bill, JoSPE, Son SVE	RA .
	Tel-Annelest Vilant	1	11Vina	Property of the state of the st		
	a second approved	1	E Che		and the second se	
				Perferiene. 3-14 Webtment #13 gebre in: #10		
	Line		\$18	struit 3= ses states to	and the second sec	
10000000	Parag these of a group		123		and the state of t	
	Band Lode Popratometer		1 60			
	Agenus (unphase maries)	1	1 11			
200 m	Abuserestes for and endered	1	E. RM	18		
	discourse buildings torrest	1	hink	Pub	(red)	ITA
ant Bararona		1				
- Constitution of the second	Al Show Caundrey Lant pr	100 61		\$ BUUNN	1 tail	BETS survive of Annual Protects
	Castanteria	andre some	1,700			B piegent of long
		JAND J- (CANADO	6.940			foa meren jins ire
		LOUIS AND	14.32			
	1	+ \$4808	1900			
and the second	(6) Lebarates Barrantel	Los Loss	\$118	\$1004342		
	1 (+13 p +1 m	1001-0000	1118			1
destatu esta	Durage of Description	18081 98858	1 1135			
and the second	1	· terechi	110	iiiiii		
	C) Anna Rymadat	1603-00030	1 100			
	(+ ARea)	Marth Streets	103			T
	1+15Rmal	14461-646200	1/10			1

Note: larger versions of these three tables are in the March 15, 2016 agenda packet (<u>http://www.co.champaign.il.us/BoardofHealth/Meetings/2016/160315</u> <u>Meeting/160315agendafull.pdf</u>) and are attached.

- B. In order to find some variety in fee structures and also variety in fees changing with scale for the three core programs, three counties in Champaign County Regional Planning Commission's Regional Condition of Employment & Economic Climate (2011) were chosen. For example, the three chosen counties used scale (sq. ft., sales, or number of employees) to vary food establishment permit fees. Tables similar to the first set of three counties were presented in the same County Board of Health meetings.
- C. New fee tables were proposed that contained some new fee activity items (new fee structures), e.g. construction or installation without an approved permit, and some fees varying on size, e.g. non-residential private sewage disposal construction permits or food establishment Annual Operating Permits, to eliminate "one size fits all." These proposed tables were presented at the County Board of Health's August 16, 2016 meeting (http://www.co.champaign.il.us/BoardofHealth/Meetings/2016/160816\_Meeting/160816agendafull.pdf) and were inserted in Question 1's response.
- D. Although other counties' fee amounts were available in the tables, the proposed fees for Champaign County were discussed using local costs.

Sincerely,

Jim Roberts, MS, LEHP Director of Environmental Health

Champaign-Urbana Public Health District 201 W. Kenyon Road Champaign, IL 61820 "Matrix showing how many entities to which the fees apply already exist in the county."

# **Jim Roberts**

From:	Jim Roberts
Sent:	Thursday, March 23, 2017 4:05 PM
To:	Pius Weibel (cpiusweibel@hotmail.com)
Cc:	Julie Pryde; Krista Jones (kjones29@illinois.edu)
Subject:	Information requested at COW_question 6

6. Matrix showing how many entities to which the fees apply already exist in the county.

# A. For 2016, CCPHD only:

- > Private Sewage Disposal Program
  - o 89 systems installed

# > Potable Water supply Program

- o 51 Water well construction permits issued
- o 19 Closed loop well construction permits issued
- o 31 Water well sealing permits issued

#### > Number of County Annual Operating Food Establishment Permits

County	Number of Food Establishments Total	For-profit Food Establishments	Not-for-profit Food Establishments
Risk Category	349	290	59
I	92	81	11
	170	123	47
111	87	76	11

 Does not include Plan Review (proposed adjusting sq. ft. range of fees), Temporary Permit (no proposed fee change) or other activities with no fees, e. g. complaint investigations, consultations, and food safety education.

B. The Annual Reports contain many program numbers and activities. For 2015, please see Annual Report, page 25, <u>http://www.c-uphd.org/documents/annual\_reports/2015%20Annual%20Report.pdf</u>. The Annual Report distinguishes between the CUPHD and CCPHD. For 2016, the Annual Report is due in April 2017.

How would current and proposed fee structures and fees affect program and CCPHD budgets?

# A. Program Budgets

- Private Sewage Disposal (PSD)-Construction Permits and Inspections
- Does not include Subdivision Plat Review fees as there is no proposed change in fees.

FY2015		FY2016
\$76,344	PSD Budget	\$74,535
70 x \$200 =\$ 14,000	Actual # of permits x current fee	89 x \$200 = \$17,800

## **Current Fee Structure and Fees**

18.3%	Fees as a % of PSD budget	23.9%
-------	---------------------------	-------

#### FY2015 FY2016 \$76,344 **PSD Budget** \$74,535 Actual # of permits x proposed fee of \$450 81 x \$450 = \$36,450 63 x \$450 = \$28,350 Actual # of permits x proposed fee of \$600 5 x \$600 = \$ 3,000 $7 \times $600 = $4,200$ Actual # of permits x proposed fee of \$750 1 x \$750 = \$ 750 0 Actual # of permits x proposed fee of \$900 $2 \times \$900 = \$1,800$ 0 \$ 33,150 **Total Proposed Fees** \$ 41,400 55.5% 43.4% Fees as a % of PSD budget

#### **Proposed Fee Structure and Fees**

- Potable Water Supply (PSW)—Water Well Construction Permits and Inspections
- Does not include closed loop well (fees approved 2015) and water well sealing (no fee charged) permits as no change in fees proposed.

FY2015		FY2016
\$46,306	PSW Budget	\$45,414
46 x \$200 = \$ 9,200	Actual # of permits x current fee	51 x \$200 = \$ 10,200
19.9%	Fees as a % of PSW budget	22.5%
46 x \$400 = \$ 18,400	Actual # of permits x proposed fee	51 x \$400 = \$ 20,400
39.7%	Fees as a % of PSW budget	44.9%

- Food Protection—Annual Operating Permits (AOP) only
- > Using FY2015 Numbers; page 48, http://www.co.champaign.il.us/BoardofHealth/Meetings/2016/160315\_Meeting/16031Sagendafull.pdf
- > Cost center #7130 is used to track revenue and expenditures for County food establishment permits and inspections.

Current Fee Structure and Fees (Nov 2015 billing) Fees as % of FY2015 AOP budget = 43.8%

# Annual Permits and Inspections (#7130)

# Fee income from annual permit fees as of November 2015 (annual billing)

Category	Fee	# Active Permits	Potential Total	# For-profit <sup>1</sup>	Actual Total
1	\$400	96	\$38,400	83	\$33,200
11	\$300	166	\$49,800	119	\$35,700
111	\$150	84	\$12,600	76	\$11,400
Total		346	\$100,800	278	\$80,300

Fee exemptions in Section 12.4 of Health Ordinance # 969.

Annual permit fees are prorated 50% (June 1- November 30).

Proposed Fee Structure and Fees

- FY2015 AOP budget (County Food without Plan Review and Temporary Permit) was \$ 183,334.
- Assume since actual sq. ft. size is uncalculated that 80% of food establishments are 1-1000 sq. ft. (Small), 15% are 1001-3000 sq. ft. (Medium) and 5% are >3000 sq. ft. (Large).

Risk Category I Small	66 x \$ 400	\$ 26,400
Medlum	12 x \$ 430	\$ 5,160
Large	5 x \$ 450	\$ 2,250
Risk Category II Small	95 x \$ 300	\$ 28,500
Medium	18 x \$ 330	\$ 5,940
Large	6 x \$ 350	\$ 2,100
Risk Category III Small	61 x \$ 150	\$ 9,150
Medium	11 x \$ 180	\$ 1,980
Large	4 x \$ 200	\$ 800
	Total	\$ 82,280
	Fees as a % of AOP budget	44.9%

# **B. CCPHD Budget**

Used FY2015 Proposed CCPHD Budget for CUPHD and FY2015 Program Activities (actual fees collected).

CCPHD Budget for CUPHD		% of budg≥t total (\$779,330)	Actual fees collected	f6 of budget total (\$779,330)	Proposed Fees	55 of budget total (5779,330)
Total	\$779,330	=				
Other Grants	(\$122,538)					
Subtotal	S656,792					
Adm+CD+DIS+TB+Water WellTesting	(\$308,857)					
Subtotal	\$347,935					
Food Plan Review +Temporary Permits	(\$41,950)					
Subtotal	5305,985	39.3%				
Private Sewage Disposal Program	\$76,344	9.8%	S14,000	1.8%	\$33,150	4.3%
Potable Water Supply Program	\$46,306	5.5%	\$9,200	1.2%	\$18,400	2.4%
Food (permits, inspections, complaints)	\$183,334	23.5%	\$80,300	10.3%	\$82.200	10.6%

#### Sincerely,

Jim Roberts, MS, LEHP Director of Environmental Health

Champaign-Urbana Public Health District 201 W. Kenyon Road Champaign, IL 61820

Phone: (217) 531-2909 Fax: (217) 373-7905 <u>iroberts@c-uphd org</u> <u>www.c-uphd.org</u> "Information on how fee increases will be handled in the years to come".

# **Jim Roberts**

From:	Jim Roberts
Sent:	Thursday, March 23, 2017 4:14 PM
To:	Pius Weibel (cpiusweibel@hotmail.com)
Cc:	Julie Pryde; Krista Jones (kjones29@illinois.edu)
Subject:	Information requested at COW_question 7

7. Information as to how fee increases will be handled in the years to come.

A. Health Ordinance No. 969 directs the County Board of Health on the frequency of review of the fee schedule

(https://www.champaigncountyclerk.com/county\_board/ordinances/o00001\_01000/o00969.pdf).

12.1.3 Review of Fee Schedule

The BOARD OF HEALTH shall annually, prior to preparation of its annual report, review the fee schedule to determine its sufficiency and its efficacy in promoting the purposes of this ordinance with respect to the criteria established in Subsection 12.2.1.

B. This decision is a County Board of Health decision.

Sincerely, Jim Roberts, MS, LEHP Director of Environmental Health

Champaign-Urbana Public Health District 201 W. Kenyon Road Champaign, IL 61820

Phone: (217) 531-2909 Fax: (217) 373-7905 iroberts@c-uphd.org www.c-uphd.org





This message and any attachments are for the designated recipient only and may contain privileged, proprietary, or otherwise private or confidential information. If you have received it in error please notify the sender immediately and delete the original and any copies.

Any other use of the email or attachments by you are strictly prohibited.

"Explanation as to why the reserve is such a high percentage to better understand the need for any increases".

8

#### **Best Practices for General Fund Reserves**

The Government Finance Officers Association (GFOA) recently updated its best practice on unreserved general fund balances to recommend that general purpose governments maintain at a <u>minimum</u> an unrestricted general fund balance of no less than 2 months of regular general fund operating revenues or regular general fund operating expenditures. This amounts to 16.7% of either general fund operating revenues or regular general fund operating expenditures. The GFOA caulions that some governments may require much larger reserves based on their particular financial situation. Conversely, a lower level of reserves may be appropriate for governments such as states, cities and counties because they are better able to predict and plan for contingencies and because they often have a more diversified revenue base that mitigate problems with revenue volatility. The GFOA policy can be found here.

#### The Civic Federation's Position on Reserves

The Civic Federation strongly supports local governments adopting a formal fund balance policy and maintaining general operating fund reserves to at least at the GFOA minimum recommended level. We support the reasonable use of reserves to prevent severe service cuts, tax hikes or to address unforeseen contingency situations. However, we do caution against governments holding excessive reserves, which we have defined as being a ratio of unreserved general and special revenue balances to operating expenditures for those funds higher than 50%. In our view, if a government has a fund balance ratio higher than 50%, it should consider shifting toward longer term asset holdings, retiring debt or adjusting the income streams feeding the funds to bring income in line with current spending requirements (See Evaluating Local Government Financial Health: Financial Indicators for Cook, DuPage, Kane, Lake, McHenry, & Will Counties).

Source: www.civicfed.org/civic-federation/blog/how-much-fund-balance-too-much-not-enough-justright What do other County Health Departments keep in reserve for their fund balance?

On May 2, 2017, Julie Pryde surveyed the IL Association of Public Health Administrator's members to determine what fund balance they currently have. The following are the responses received by 5:00 PM on May 2, 2017.

- Henry-Stark 20%
- Lee 45%
- St. Clair 33%
- Montgomery 27%
- Shelby 10%
- Stephenson 34%
- Adams 33%
- McLean 23%
- Fayette 48%

Why the large fund balance?

Mainly this is held in reserve for communicable disease response.

- Active, pulmonary TB, which all cases require directly-observed therapy (sending a nurse to the home or job of the client to watch them take their medication, collecting periodic sputum samples, and medical follow-up). This needs to continue until the client is no longer infectious.
- Foodborne or waterborne outbreaks are very costly to investigate and mitigate. It is
  impossible to predict when and where these will happen, so funds need to be held in
  reserve for the response. Such disease outbreaks that we have had in the past include
  norovirus, shigellosis, salmonellosis, and e.coli.
- Outbreaks of vaccine preventable diseases (measles, mumps, rubella, varicella, pertussis, etc.)
- Emerging or reemerging diseases (Ebola, H1N1, West Nile Virus, Zika Virus, Tularemia, etc).
- STD outbreak (Syphilis, gonorrhea, chlamydia, HIV, hepatitis B)
- The threat of a bioterror or bioterror event.

#### Highlights

- A. Revenue
  - 1. Property Tax Revenue has grown between 2% 7% per year.
    - a. 2017 Budget includes \$38,179 in anticipation of the courts deciding in our favor in regards to the Hospital Lawsuits. We now know this revenue will not be realized which will decrease the FY 2017 budgeted fund balance from 35% to 33% of expenditures.
    - b. The County Clerk provided us with the EAV split for the County vs. CUPHD, showing an increase of property tax to CUPHD of \$23,363 and a reduction of the County Board of Health's portion.
    - c. FY 2017 Budget will have a net reduction of \$62,720.53 will decreases the budgeted fund balance from \$512,705 to \$449,985 for a decrease of 35% to 31% of expenditures.
  - 2. Grant Revenue has remained relatively steady with the following exceptions.
    - a. FY 2008 had an \$84K+ grant which was not received after this year.
    - FY 2010 Emergency Preparedness had a \$228K+ grant which dropped significantly to \$80K (65%) in 2011. The last 2 years we have received \$60K+.
  - 3. Timing differences in licenses, permits and grant revenue between FY 2013 & FY 2014.
    - a. The County changed their fiscal year end in 2014.
    - b. Licenses and Permits are driven by the economy (i.e. number of establishments, number of new installations)
    - c. Averaging FY 2013 and FY 2014:
      - i. Revenue Licenses and Permits \$122,115/year.
      - ii. Grants \$273,746/year.
      - iii. Net Surplus \$20,707/year.
  - 4. Investment Interest has decreased from \$26K in FY 2007 to \$250 in FY 2017.
  - S. Interfund Transfers
    - a. Then General Fund transferred funds to the Public Health Fund during the period of FY 2006 FY2009 with a range of \$45K \$146K.
- 8. Expenditures
  - 1. Services outside the realm of CUPHD Contract
    - a. Home Nursing/Child Dental spent \$80K in FY2016 to \$0 in FY 2010.
    - b. Child Dental Access Program decreased from \$105K in FY2006 to \$45K for FY 2012 FY2017.
  - 2. C-UPHD bills below budget in instances where the grant comes in less than the budgeted amount. Expenses would also drop accordingly for a net effect of \$0.
- C. Fund Balance
  - Net surplus/net loss has fluctuated from (\$197,613) to \$239,026 surplus due to a combination of one or more of the above reasons.
  - 2. Fund balance has fluctuated from \$237,773 to \$418,620.

- 3. Board of Health set 25% as the minimum fund balance for this fund with the actual ranging from 15% 35%.
- 4. 5-year average is actually 21% 28%, which means 25% threshold has not been met or maintained.
- D. In years where higher grant revenue is expected, the expenditures will also increase, requiring an increase in fund balance, and vice versa.
- E. Assumptions

.

 If budgeted revenue becomes a reality, the Fund could reduce revenue by \$70K or incur an additional \$70K in expenditures to bring the fund balance down to 25% for FY 2017.

#### Baerd af Health Fund B2P-043

Holey         Assait         Arasit         Arasit </th <th></th> <th></th> <th></th> <th>2017</th> <th>1016</th> <th></th> <th>2013</th> <th></th> <th>22222</th> <th></th> <th></th> <th></th> <th></th> <th>22</th> <th></th> <th></th> <th></th> <th></th> <th></th>				2017	1016		2013		22222					22					
111       32       32       34 <t< th=""><th></th><th></th><th></th><th></th><th></th><th></th><th></th><th>201A</th><th>2013</th><th></th><th>2012</th><th>2011</th><th>2010</th><th>2909</th><th></th><th>2008</th><th>1007</th><th></th><th>2006</th></t<>								201A	2013		2012	2011	2010	2909		2008	1007		2006
111       31       31       31       32 <t< td=""><td>311</td><td>30 CUBE PROP TZ-PUB HTH/CHTY</td><td>5</td><td></td><td></td><td>4</td><td></td><td></td><td></td><td></td><td></td><td></td><td></td><td></td><td></td><td></td><td>Actual</td><td></td><td>Actual</td></t<>	311	30 CUBE PROP TZ-PUB HTH/CHTY	5			4											Actual		Actual
Bit of Extension Structure       S       Dif is       S       Dif is       Dif is <thdif< td=""><td></td><td></td><td></td><td></td><td></td><td></td><td></td><td></td><td></td><td></td><td></td><td></td><td></td><td></td><td></td><td></td><td></td><td></td><td></td></thdif<>																			
313       31       31       31       31       32       3       32       3       32       3       32       3       32       3       32       3       33       3       33       3       33       3       33       3															506 35				
114       20       MODINGENTAXAVERIENTOCOMY       1       400       5       6472       5 <t< td=""><td></td><td></td><td></td><td></td><td></td><td>8</td><td></td><td></td><td></td><td></td><td></td><td></td><td></td><td>(17.1)</td><td></td><td></td><td></td><td>16 5</td><td></td></t<>						8								(17.1)				16 5	
114       31       14       10 <t< td=""><td></td><td></td><td></td><td></td><td></td><td></td><td></td><td></td><td></td><td></td><td></td><td></td><td></td><td>17.1 19.2</td><td>1202 022</td><td></td><td>- C - C - C</td><td>10 5</td><td>245</td></t<>														17.1 19.2	1202 022		- C - C - C	10 5	245
315       32 <t< td=""><td></td><td></td><td></td><td></td><td></td><td></td><td></td><td></td><td>NR 1007</td><td>S - 153</td><td></td><td></td><td></td><td></td><td>ST 177</td><td></td><td></td><td>19 S</td><td></td></t<>									NR 1007	S - 153					ST 177			19 S	
315       All PARTIMILEGUADERTINGUAL       3       -       5       -       6       -       6       -       6       -       6       -       100       1			1											상품상 신국	200 - 100 -	3 35550			
PHOMENT TALLS         1         1.17.231         5         1.064.000         5         2.064.000         5         2.07.21         5         9.07.21         5         1.07.21         5         1.07.21         5         1.07.21         5         1.07.21         5         1.07.21         5         1.07.21         5         1.07.21         5         1.07.21         1.07.21         5         1.07.21			1	0000000 12										(T) (T)	500 (B)			19 5	
R Changer         7/8         7	414		100							- C.			(C.C.D.)			2 <u>2</u> 50		13 5	
311         35 FOOD MOTICITION FEAMURE 30 PRIVATE STURATES         5         102,275         5         112,419         5         132,419         5         132,419         5         132,419         5         132,419         5         132,419         5         132,419         5         132,419         5         132,419         5         132,419         5         132,419         5         132,419         5         132,419         5         132,419         5         132,419         5         132,419         5         132,419         5         132,418         5         112,210         5         12,221         5         12,221         5         12,221         5         12,221         5         12,221         5         12,221         5         12,221         5         12,221         5         12,221         5         12,221         5         12,221         5         12,221 <th12,221< th="">         12,221         12,221</th12,221<>										8 0.00									733,619
322       50 PMPARTE_SMANAGE PERMATS       5       112.01       5       112.00       5       12.00       5       12.00       5		in compe			1.40		4 16	E 76	33	•	3%	435	2%		75	28		2	
322       50 PMWATE SUNCAC PERLANTS       5       11.421       5       11.200       5 <td>321</td> <td>15 FOOD PAOTECTION PEALAITS</td> <td>5</td> <td>102.975</td> <td>5 101.525</td> <td>5</td> <td>112419 5</td> <td>34,350</td> <td>5 158 741</td> <td>5</td> <td>90.074 5</td> <td>R4 678 5</td> <td>94 7TT 8</td> <td>C 01 C</td> <td>.s e</td> <td>61 51/1</td> <td>4 114</td> <td>ia s</td> <td>124,760</td>	321	15 FOOD PAOTECTION PEALAITS	5	102.975	5 101.525	5	112419 5	34,350	5 158 741	5	90.074 5	R4 678 5	94 7TT 8	C 01 C	.s e	61 51/1	4 114	ia s	124,760
122       Si Will WARD PREMAINS       5       12300       5       12200       5       12200       5       12200       5       1020	323	SO PRIVATE SEWAGE PERMITS	5	18.432														12 5	
UCLINUSA MO PRANT         S         USA PT         S	322	S1 WELL WATER PERMITS												the martine				20 5	
N Change         JH         <			ě	and the second s		8 5 4													
311         25         110 <th10< th=""></th10<>			17		7 00000000	1.0									8732 - 1 <b>*</b> *			12 5	179,460
111       24 DPA-PUE WATE ATS LUMPORD       5       2,200       5       1,200       1,200       5       1,200							4-476		<i>3</i> 0 <i>A</i>	B;	1376	*12M	18	-	946	70%	-54	Ma	
311       314       3	331	26 ULDPH-SUMMER FOOD WEPECE	5	- 1	\$ 275	5	- 5		5 -	5	- 5	- 5		s -	- 3				
311       321       3	122	SE EPA-PUE WATER STS SUPRVSH	5	7,150 1	\$ 900	\$	1.300 \$	1.218	\$ 700	1.5				1.1			\$ 2.7	16	
331       91 MeS PRI MINI MURICA PRICARE       5       64,00 S       61,00 S       6	321	B2 HHS / DCD-HYVSTGTH, TCH ASST	5	÷ 1	s	\$	- 1			0.0					70 A			2 5	100,645
SMA       4100+H-HT[HOP[CTON GAAHT       5       123,021       123,021       123,021	331	93 HHS PUS HTH EMERG PREPARE	ŝ	56,303	67,733				5 ( ) ( ) ( ) ( ) ( ) ( ) ( ) ( ) ( ) (				and the second se	-	CE 6				10-0,043
334       44       DPM-AUCTOR CONTROL CLANHT       5       16556       5       12500       132000       132000       132000       132000       132000       1220000       122000       1220000	334	43 IDPH-HLTH PROTECTION GRANT	5	115 403	\$ 125 401	5													126,512
334       46 (DPM-TOBACC) FREE COLUMNTY       5       11/37 4       5       21/37 4	354		5															12 5	110,517
13.4       60 (L DT FURADA-LIDEAD)       5       3.20 (s)       1       5       1 </td <td>334</td> <td>45 IOPH-TOBACCO FREE COMMINTY</td> <td></td> <td>1212-1212-1212-12</td> <td></td> <td>1.2</td> <td></td> <td></td> <td></td> <td></td> <td></td> <td>100</td> <td></td> <td></td> <td></td> <td></td> <td></td> <td></td> <td>34,475</td>	334	45 IOPH-TOBACCO FREE COMMINTY		1212-1212-1212-12		1.2						100							34,475
TITEMENDAL STATE & LOCAL SHARED REVENUE         5         245,539         5         242,213         5         243,213         5         243,200         5         230,5         5	334		5			- 21									19 2	62,63	3 47,01	4 2	34,475
B Change         J.SK         J.JK         B ST         J.JK         FER         J.JK         FER         J.JK         FER         J.JK         EAR         J.JK         EAR         J.JK         EAR         EAR         J.JK         EAR         EAR <thear< th="">         EAR         EAR</thear<>			6			- e								T	an e		\$ 241.0		132.631
FE3.APD THRS     5     .     5     2000     5     1,000     5      5     2000     5      5     2000     5      5     2000     5      5     2000     5      5     2000     5      5     2000     5      5     2000     5      5     2000     5      5     2000     5      5     2000     5      5     2000     5      5     2000     5      5     2000     5      5      5     2000     5      5      5     2000     5      5     2000     5      5     2000     5      5     2000     5      5     2000     5      5     2000     5      5     2000     5      5     2000     5      5     2000     5      5     2000     5      5     2000     5      5     2000     5      5     2000     5      5      5			100							0 T									432,831
FE3.APD THRS     5     .     5     2000     5     1,000     5      5     2000     5      5     2000     5      5     2000     5      5     2000     5      5     2000     5      5     2000     5      5     2000     5      5     2000     5      5     2000     5      5     2000     5      5     2000     5      5     2000     5      5     2000     5      5      5     2000     5      5      5     2000     5      5     2000     5      5     2000     5      5     2000     5      5     2000     5      5     2000     5      5     2000     5      5     2000     5      5     2000     5      5     2000     5      5     2000     5      5     2000     5      5     2000     5      5     2000     2000     2000			2																
M Donge         -100%         43%         100%         -100%         100%	331			10 IZ														\$	-
M41     101     INVESTMENT INTERST     5     236     5     T07     6     299     5     237     6     211     5     212     5     418     5     210     5     147     5       369     30 DITRIA MICE REVENUE     5     6021     5     7481     5     2485     2211     5     2212     5     7776     5     3.488     5     2.481     5     2.102     5     7.776     5     3.488     5     2.102     5     7.776     5     3.488     5     2.481     5     2.102     5     3.784     5     3.197     5     6.602     5     14.296     5     .418     5     2.102     5     3.784     5     3.197     5     6.600     5     .418     5     .138     3.008     7.107     5     3.485     3.197     5			2											\$	- 5	24	\$ +	5	
569     S0 DTHIM MIKE, REVENUE     5     R021, 5     2,011, 5     2,011, 5     2,113, 5     2,122, 5     1,018, 5     1,448, 5     1,123, 5     2,131, 5     2,131, 5     2,132, 5     1,448, 5     1,448, 5     1,213, 5     2,132, 5     2,131, 5     2,132, 5     2,131, 5     2,132, 5     2,132, 5     2,132, 5     2,132, 5     2,132, 5     2,132, 5     3,148, 5     2,132, 5     3,148, 5     2,132, 5     3,148, 5     2,132, 5     3,148, 5     2,132, 5     3,148, 5     2,132, 5     3,148, 5     2,132, 5     3,148, 5     2,132, 5     3,148, 5     2,132, 5     3,148, 5     2,132, 5     3,148, 5     3,158, 5     3,138, 5     1,143, 230, 5     1,143, 230, 5     1,143, 230, 5     1,143, 230, 5     1,143, 230, 5     1,143, 230, 5     1,143, 230, 5     1,143, 230, 5     1,143, 230, 5     1,143, 230, 5 <t< td=""><td></td><td>34 Cadaba</td><td></td><td>-100.8</td><td>43%</td><td></td><td>100%</td><td>-100%</td><td>100%</td><td>8</td><td>- 10096</td><td>100.8</td><td></td><td></td><td></td><td></td><td></td><td></td><td></td></t<>		34 Cadaba		-100.8	43%		100%	-100%	100%	8	- 10096	100.8							
549     S0 DIT/IF MISC. REVENUE     5     6.073     5     2.481     5     2.441     5     2.441     5     2.441     5     2.441     5     2.441     5     2.441     5     2.441     5     2.441     5     2.441     5     2.441     5     2.441     5     2.441     5     2.441     5     2.441     5     2.441     5 </td <td>361</td> <td>10 INVESTMENT INTEREST</td> <td>5</td> <td>250 5</td> <td>5 707</td> <td>5</td> <td>299 \$</td> <td>25.2</td> <td>5 233</td> <td>ŝ</td> <td>415 5</td> <td>815 S</td> <td>2 100</td> <td>&lt;</td> <td>7 141</td> <td>14 701</td> <td>\$ 25.54</td> <td>774</td> <td>23,077</td>	361	10 INVESTMENT INTEREST	5	250 5	5 707	5	299 \$	25.2	5 233	ŝ	415 5	815 S	2 100	<	7 141	14 701	\$ 25.54	774	23,077
Matcrucheltous     S     6,775     S     3,194     S     2,145     S     2,445     S     2,147     S     3,764     S     2,375     8,070     S     14,94     S       371     BD FROM GLMEAL CODP FUND GRD UNTERTUND TRANSFERS     S     -     S     -     S     -     S     -     S     -     S     -     S     -     48%     -     -     S     -	369	SO DIHER MISC. REVENUE	5	6.025 5														5 5	aspert.
M Change         MM         -4M         MMX		MISCELLAHEOUS	5	6.775 \$	5 3.198	5	3.345 5							D 01	10 I.C.C.				11,077
UNTERTUND TRANSFERS         5         6         6         6         7		N Change		94.8		÷ .				0 R				C) 10.000			14		43,051
UNTERTUND TRANSFERS         S	***					2			2								-		-125
N Chempy     N Chempy     N Construction     N Constructin <t< td=""><td>315</td><td>이 같은 것 같은</td><td></td><td></td><td>5</td><td>1000</td><td></td><td></td><td></td><td></td><td></td><td></td><td>(a) [</td><td></td><td></td><td></td><td></td><td></td><td>145,500</td></t<>	315	이 같은 것 같은			5	1000							(a) [						145,500
REVENUE 301425 IS Change         S         1,551,152 SM         S         1,485,154 SM         S         1,358,675 S         1,325,151 S         1,225,151 S         1,216 S         1,218 S         2,218 S			5	5	5 3	s		100	5 -	5	- 5	- 5				25,000	\$ 145,50	6 5	143,500
N Change         SN         JN         <		# Chenda											-100%	-53	×	-35%	đ	5	
% Change         3%         <		<b>REVENUE TOTALS</b>	\$	1.551.162 5	1 481 198	•	1.415.154 6		1 1 1 1 4 4 7 5		1 215 151 6	1.101.573	LABORT				\$ 1,369,77		
Sill     4 Rig. PART-TIME ELAPIONES     5     5     5     5     5     5     5     5     5     5     5     5     201     6     2011     5       Sill     9 DVERTARE     5     - <td></td> <td></td> <td></td> <td></td> <td>1</td> <td>1</td> <td></td> <td></td> <td></td> <td></td> <td>200 000 000 000 000 000 000 000 000 000</td> <td></td> <td></td> <td></td> <td>20.0</td> <td></td> <td>&gt; 1,167,77</td> <td>S. S.</td> <td>1,314,787</td>					1	1					200 000 000 000 000 000 000 000 000 000				20.0		> 1,167,77	S. S.	1,314,787
511     9 DYERTIANE     5     -     5<								-2	1 10 10			1000	1.8		-	-78	-3	78	
511       9 DYRTIME       5       - S       - S       - S       - S       - S       209 S       690 S       2,564 S       1,573 S         SALAUELAND WAGES       S       - S       - S       - S       - S       - S       - S       209 S       690 S       2,564 S       1,573 S         SALAUELAND WAGES       S       - S       - S       - S       - S       - S       - S       1,743 S       2,706 S       4,677 S       4,067 S         31 DOCAL SECURTY-HAPLOYER       S       - S       - S       - S       - S       - S       1,0000 H       - 4538       2,298 J       4,067 S       3,407 S         313       1 DOCAL SECURTY-HAPLOYER       S       - S       - S       - S       - S       1,0000 H       - 6538       2,298 J       4,067 S       3,407 S         313       1 DOCAL SECURTY-HAPLOYER       S       - S       - S       - S       - S       1,0000 H       - 2,100 K       3,407 S       3,407 S         2 SMAF-ELAPLOYER       S       - S       - S       - S       - S       - S       1,000 K       1,000 K       1,000 K       3,000 S         3 S       UNEAPLOYTREXTOCHAPLICATE       S       - S       - S			5	- 5	н н н	\$	- 5		s 👘	s	5	1.554 \$	2.516	5 2.09	3 5	2,494	5 41	5 S	
SALALEL AND WAGES     S     -     S     S     S     S </td <td>511</td> <td>9 DVERTINE</td> <td>5</td> <td> S</td> <td>¥ —</td> <td>5</td> <td>- 5</td> <td></td> <td>5 -</td> <td>S</td> <td>+ 5</td> <td>209 5</td> <td></td> <td></td> <td></td> <td></td> <td></td> <td></td> <td></td>	511	9 DVERTINE	5	S	¥ —	5	- 5		5 -	S	+ 5	209 5							
N Change         -100x         -65x         28x         28x         10x         387x           513         1 JOCIAL SECURITY - IMPLOYER         5         -         5         -         5         -         5         5         131         5         22x         10x         311 5         311 5         311 5         311 5         311 5         311 5         300 5         311 5         300 5         311 5         300 5         311 5         300 5         311 5         300 5         311 5         300 5         311 5         300 5         311 5         300 5         311 5         300 5         311 5         300 5         315 5         32 5         5         5         5         5         5         5         131 5         300 5 <td></td> <td>SALABLES AND WAGES</td> <td>\$</td> <td>- 5</td> <td>6 A</td> <td>5</td> <td>- 5</td> <td>-</td> <td>s -</td> <td>5</td> <td></td> <td></td> <td></td> <td></td> <td></td> <td></td> <td></td> <td>1 5</td> <td>1.1</td>		SALABLES AND WAGES	\$	- 5	6 A	5	- 5	-	s -	5								1 5	1.1
2 SARF-EMPLOYTER COST       5       -       5		16 Change							-		-100%						100		
2 SARF-EMPLOYTER COST       5       -       5		1 10014 LICONDALIAN OVER								-	100								
4 WORKER'COMPENSATION INS       5       5       5       5       5       5       5       5       5       111       5       101       5       105       1				-														1 5	•
S UNREAPPEDIT INSURANCE         3         5         5         5         5         5         5         39         5         17         5         23         5         13         13         5         13 <td></td> <td></td> <td>100</td> <td></td> <td></td> <td>- CT-1</td> <td></td> <td></td> <td>5</td> <td>2020</td> <td></td> <td></td> <td></td> <td></td> <td></td> <td></td> <td></td> <td></td> <td></td>			100			- CT-1			5	2020									
Honge Service         S <ths< th="">         S         S         <t< td=""><td></td><td></td><td></td><td></td><td></td><td>0.50</td><td></td><td></td><td></td><td></td><td></td><td></td><td>1920</td><td></td><td></td><td></td><td>2002</td><td>15</td><td>8</td></t<></ths<>						0.50							1920				2002	15	8
N Change         -100%         -33%         -13%         4%         1384%           MASONNEL         \$ - \$ - \$ - \$ - \$ - \$ - \$ - \$ - \$ - \$ -							-	-2504											
PERSONNEL 5 - 5 - 5 - 5 - 5 - 5 - 5 - 5 - 5 - 5			>	- 5	· .	\$	- 5			5				70 523			172 7		10
2 2 2 2 2 2 2 2 2 2 2 2 2 2 2 2 2 2 2		a coupe									-100%	-39%	-138		16	<b>J194</b> K	100	¥	
		PERSONNEL	5	- 5	-	\$	- 5		s .	5		2.134 5	1.801	\$ 515	6 5	4.718	5 80	1 5	
- 2021 - 21% 3% 43\$%		R Change						2.0	-0	1.23	-10078	-418	-75%			435%	, J00		
			22	e.												1955	<u> </u>		
533 BATTORNEY/LIGALSERVICES 5 5 5 5 5 5 5 725 5 5 1,535 5 5	233	J ATTORNEY/LEGAL SERVICES	5	- 5	-	5	- 5	• 1	\$ 25	5	725 5	- 5		5 1,53	5 5		\$c	5	•

			2017		<b>3101</b>		1015		2014		2013		7011		2011	2010		2003	1008	2007		2006
	at here diseases and the second se		Budget		Actual		Actual	1200	Actual		Actual	-	Actual		letuol	Actual		Actual	Actual	Artual		Actual
533	7 PROFESSIONAL SERVICES	\$	\$07,440	S	746,401	5	767,176	\$	789,768	\$	752,837 5	\$	802,574 5	ŧ.	894,537 \$	754,557	5	767,004 5	610,948 \$	478,54	7 5	659,944
583	e consulting fees	5	•	5	•	\$		5	- 3	\$		5		£	. 5		\$	2,500 \$	• S		\$	
533	40 AUTOMOBILE MAINTENANCE	\$	( <b></b> )	5		\$	•	\$	· · · · · · · · · · · · · · · · · · ·	\$		\$		6	+ S			5	295 5	1.34	0 5	55
533	TI DULS AND UCENSES	\$	- <b>1</b>	\$	-	\$		\$		\$	185 5	5	175 5	£	170 \$	120	5	95 5	100 5		5 5	
533	45 CONFERENCES & TRAINING	5	÷	\$		5		\$	эк <u>1</u>	\$		5	· 5	i	- 5	540		5	780		ŝ	
\$34	41 RETURN UNUSIO GRANT	S	( <b>a</b> )	\$	4	\$		\$	- 1	s	- 1	\$	- 5	÷			S	4.418 5	5,267		5	
534	73 C-U FUBLIC HEALTH DISTRCT	5	604,837	5	597,736	\$	588,613	5	\$57,698	\$	550,402 5	5	542.093 5	Ě.	532,255 5	517,355	\$	\$15,339 \$	454,125 \$	451.11	2 5	434,594
\$34	79 HOME MURSHIG/CHILD DENTAL								20		100055 23 3		000000000000000000000000000000000000000				15	50,000 \$	50,000 \$	17.41		79,904
534	AT CHILD DENTAL ACCESS PROG	5	45,000	\$	45,000	\$	45,000	\$	42,750	5	45,000 5	2	45,000 15	-	55,490 \$	111.047	6	130,360 5	130,360 5	170,10		105,168
	SERVICES	5	1.457.277	5	1.968,641	\$	1,400,729	\$	1.487.734	s	1.347.645 5		L391,517 S		1.285,392 5	1.362.884		L481.247 S	1.251.575 5	1.097.77		1.278.765
	St Change		5%		-116		CX.	8722	435	500	-38			XI 51	-6%	-45	S	Isx	15%	1.011.11		4,478,483
																		34-4	6279	4.3	*	
\$71	90 TRANSFER TO MENTAL HEALTH FUND OFC	5	14	5	¥	5	-	\$		ŝ.		5	- 5	2	2,970			14.541 5	10.417			
	TRANSFERS	5		\$		5		5		ē	- 5		- 5		2,970 5			14,583 5	10,417 \$		\$	1
	% Change									Ξ.		<u>ا</u>	-100%		LOOM	-100%		40%	10,417 5		2	1
	1.52												- 3.000 vit		2 citrate	* 6 104238		40.25	HORIZE			
	DIPEHDITURE TOTALS	\$	1,457,277	\$	1.383,641	5	1,400,789	4	1.407.736 5		1.347.649 \$	E	L391.517 \$		1.291.466 \$	1.366.654	5	1.500.361 5	1.267.010 5		21.2	
		1	5%		-1%	•	0%	<b>3</b> .)	4%		-3%		100,000	8 0	-6%	1,304,864				1,093,64		1,278,765
											.16		6.79			-4.16	8	18%	16%	•14	<b>16</b>	
	HET SURPLUS/IDEFICITS	5	84.025	\$	54,757	\$	34.565	έ.	(197,613) 1	Ê.	219.076	£	(66,346) S		[5,942] \$	48,126	141	(190,404) \$	122 220 4			** ***
									trainerst 1		333,010 0		faulthest a		15'34'11 3	48,148	18	trackeel >	[73,760] \$	176,11	1.2	\$5,523
	BEGADNING FUND BALANCE	S	415.622	6	250,699	•	256,134	ε.	452,748 5	Ē	214,725 5		241,090 \$		385,899	237,773						
		- 75			434,475		4	ť.,			464,163 3		44 6430 3		462,877	431,113		418,177 5	441,917 \$	263,82	4: S	310,903
	HET SURPLUS/IDCFIGT)	5	94,085	•	\$4,757	5	14565	ē.	(197,613) \$	ř.	219,0,16 5		(66,366) \$		(5.942)	48,126			100.00-0			10010-010
						÷.		Č .	ins to only a		215,44 3	5	fastness 3		13,34113	44,148		[180,404] 5	(23,760) \$	176,11	Z: S	\$\$,523
	ENDING FUND BALANCE	5	512,705	\$	418,630	\$	290,699	ė.	256.135 5	ŝ.	451751 5	2	114,725 \$		279.956	215 199		257.775 \$	418.177 \$			
	% of Expendences		15%	÷.	30%	1	21%	÷.	38%	2	34%	6	15%		12%	21%		16%		441,93	201	265,824
	Wat Expenditures by a 5-Year Average		78%		24%		221		22%		21%							1949	32#	40	5	31%
			44.00			1	447		44.00		413		21%		26%	25						
	EXPERSE PER CAPITA (IN ACTUAL DOLLARS) per																					
	Deb Busey/Tarri Ogden's Budget Harratures	<u>s</u>	10.82	τ.	10 45	٤.	10.46	e	10.01 \$	ē	9.75 5		975 5		10,38 \$							
		-	10.475	-	436		45		the second second second		9.73 3	-	and the second se	73 100 Miles	and the second se	12.83	No. of Concession, Name	13.21 \$	1037 \$	Alexandre and a second	1.5	11.76
			1.14		438		478		3%		016		-5%		-79%	-3%		26%	5%	-15	M.	

\*Note Ending Balance for Actual 2011 and Beginning Balance for Actual 2012 have an uninown difference of \$1,134

-

# IN THE CIRCUIT COURT OF THE SIXTH JUDICIAL CIRCUIT AND A DE 24 2017

)

)

)))

)

THE COUNTY OF CHAMPAIGN, A body corporate and politic, Plaintiff, AR HELE

v.

Cause No. 2016-CH-206

CHAD MARSHALL and DANA MARSHALL,

#### **NOTICE OF HEARING**

TO: Dana & Chad Marshall, 1623 CR 3400 N, Ludlow, IL 60949

Defendants.

YOU ARE HEREBY NOTIFIED that on May 30, 2017, at 11:30 AM, or as soon thereafter as counsel may be heard, a **Hearing to Assess Reserved Civil Penalties** will be held before the Honorable Judge Michael Q. Jones, or another judge of the Sixth Judicial Circuit sitting in his place, in Champaign County Circuit **Courtroom** "H" located on the third floor of the Champaign County Courthouse, 101 East Main, Urbana, Illinois.

SHOULD YOU FAIL TO APPEAR AT THAT DATE AND TIME, A DEFAULT JUDGMENT MAY BE ENTERED AGAINST YOU IN THIS MATTER.

> Notice sent by JULIA RIETZ STATE'S ATTORNEY

By: Donna M. Davis Assistant State's Attorney