Documents Distributed to the County Board at the Meeting

Committee of the Whole March 8, 2011

Contents:

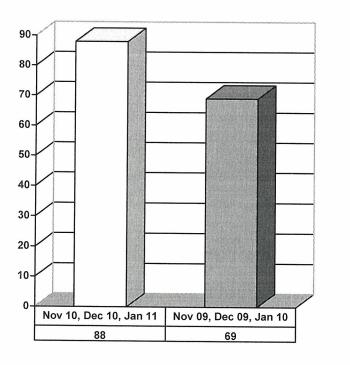
- Revised Page 16 of February 15, 2011 Committee of the Whole Minutes Agenda Item III.A Page 1
- Court Services Report Justice Item VII.A.1 Pages 2-7
- Public Defender Report Justice Item VII.A.2 Pages 8-9
- Memo from Sheriff Walsh Re House Bill 1293 Policy Item IX.C.1 Page 10
- General Corporate Fund FY2011 Revenue/Expenditure Projection Report Finance Item X.E.1 under County Administrator Pages 11-13
- 6. General Corporate Fund Budget Change Report Finance Item X.E.2 under County Administrator Page 14
- Harris & Harris Monthly Report Finance Item X.E.3 under County Administrator Pages 15-17

- Revised Resolution Establishing FY2011 Salary Increase for Non-Bargaining Employees of the General Corporate, Highway, and Animal Control Funds Finance Item X.E.5 under County Administrator Pages 18-19
- 9. Treasurer's Monthly Report February 2011 Finance Item X.C.1 Pages 20-32

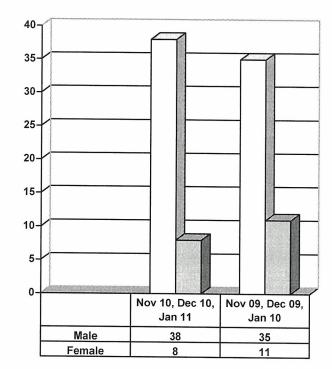
Committee of the Whole (Finance/Policy, Personnel, & Appts/Justice & Social Services) Minutes, Cont. Tuesday, February 15, 2011 Page 16

690	Closed Session Pursuant to 5 ILCS 120/2(c)2 for Deliberations Concerning Salary Schedules for
691	One or More Classes of Employees
692	
693	MOTION by Quisenberry to enter into a closed session pursuant to 5 ILCS 120/2(c)2 for
694	deliberations concerning salary schedules for one or more classes of employees. He further moves
695	the following individuals remain present: County Administrator, County's legal counsel, the
696	Recording Secretary, and any elected officials or department heads. The motion was seconded by
697	Alix. Motion carried with a roll call of 17 to 2. Alix, Ammons, Anderson, Bensyl, Berkson,
698	Holderfield, Jay, Jones, Kurtz, McGinty, Nudo, Petrie, Quisenberry, Richards, Rosales, Sapp, and
699	Weibel voted in favor of the motion. Langenheim and O'Connor voted against the motion. The
700	Board entered into closed session at 8:10 p.m. and resumed open session at 8:24 p.m. Knott
701	returned to the meeting during the closed session at 8:22 p.m.
702	
703	Resolution Establishing FY2011 Salary Increase for Non-Bargaining Employees
704	1 - 1 + 1 + 1 + 1 + 1 + 1 + 1 + 1 + 1 +
705	MOTION by Langenheim to approve the Resolution Establishing FY2011 Salary Increase
706	for Non-Bargaining Employees; seconded by Kurtz. Motion carried.
707	Other Durin and
708 709	Other Business
709	There was no other business.
711	
712	Chair's Report
713	
714	There was no Chair's report.
715	
716	Designation of Items to be Placed on County Board Consent Agenda
717	A souls items 10 A1 2 D 1 2 and E Except designated for the concept agenda
718 719	Agenda items 10.A1-3, B.1-3, and F.5were designated for the consent agenda.
719	APPROVAL OF CLOSED SESSION MINUTES
720	ATTROVAL OF CLOSED SESSION MINUTES
722	MOTION by O'Connor to approve the Committee of the Whole minutes of October 12,
723	2010 and January 18, 2011; seconded by Jay. Motion carried with unanimous support.
724	
725	ADJOURN
726	
727	The meeting was adjourned the meeting at 8:26 p.m.
728	
729	Respectfully submitted,
730	
731	Kat Bork
732	Administrative Assistant
733 734	Secy's note: The minutes reflect the order of the agenda and may not necessarily reflect the order of business conducted at the meeting.

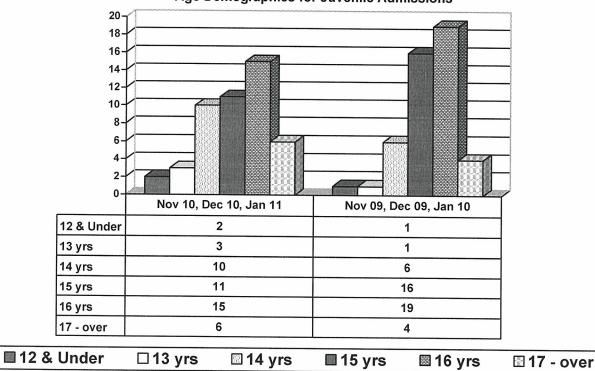
JUVENILE SUPERVISION INFORMATION MONTHS OF NOVEMBER 2010, DECEMBER 2010 AND JANUARY 2011 (Compared against prior year information)



Juvenile Delinquency Petitions Filed



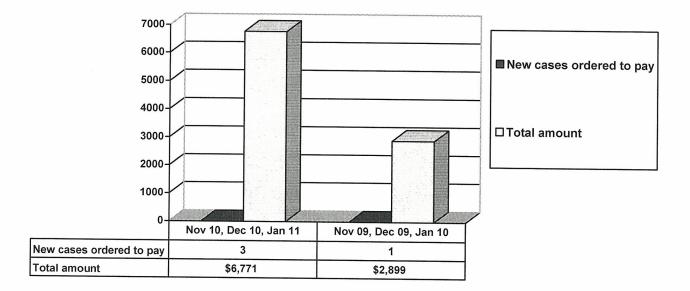
Demographics for Juvenile Admissions



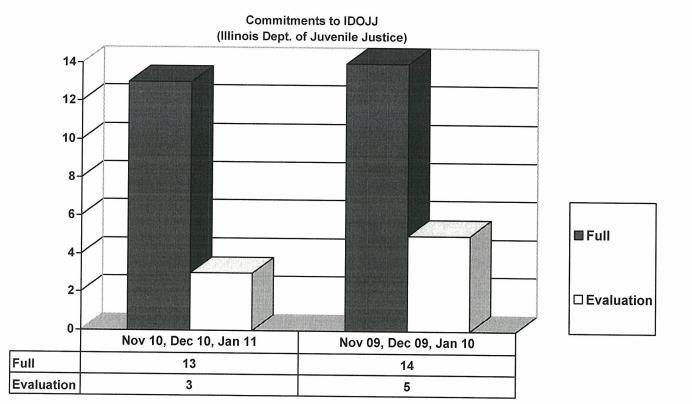
Age Demographics for Juvenile Admissions

JUVENILE SUPERVISION INFORMATION MONTHS OF NOVEMBER 2010, DECEMBER 2010 AND JANUARY 2011 (Compared with prior year information)

.

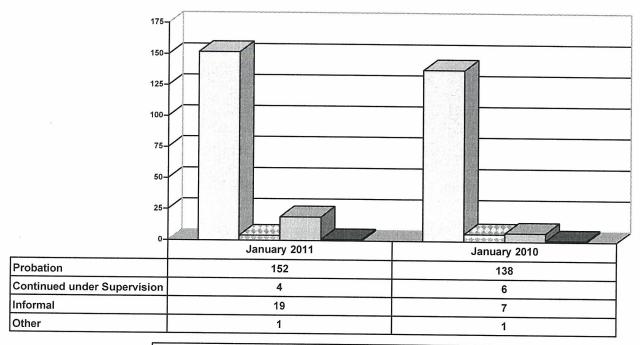


Restitution Ordered in New Juvenile Cases



JUVENILE SUPERVISION INFORMATION MONTHS OF NOVEMBER 2010, DECEMBER 2010 AND JANUARY 2011 (Compared with prior year information)

Juvenile Caseload at end January 2011 compared to January 2010

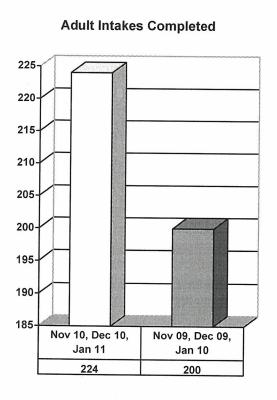


□ Probation □ Continued under Supervision □ Informal ■ Other

120 100 80 60 40 20 -----1 0 Nov 10, Dec 10, Jan 11 Nov 09, Dec 09, Jan 10 Social Histories 43 57 Supplemental Social History 15 9 Remission/Review 111 89 Social Histories Supplemental Social History Remission/Review

Investigations Completed by Juvenile Unit

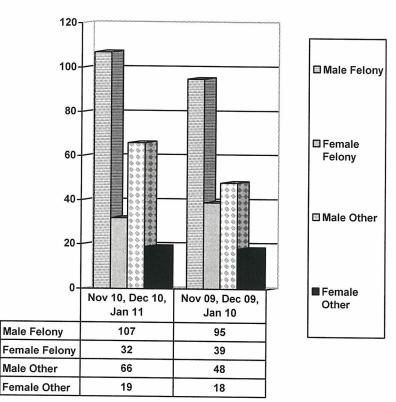
ADULT SUPERVISION INFORMATION MONTHS OF NOVEMBER 2010, DECEMBER 2010 AND JANUARY 2011 (Compared against prior year information)



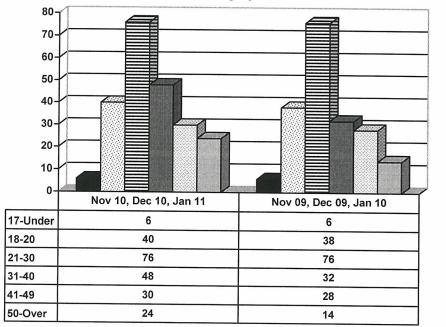
.

à

Demographics for Adult Intakes

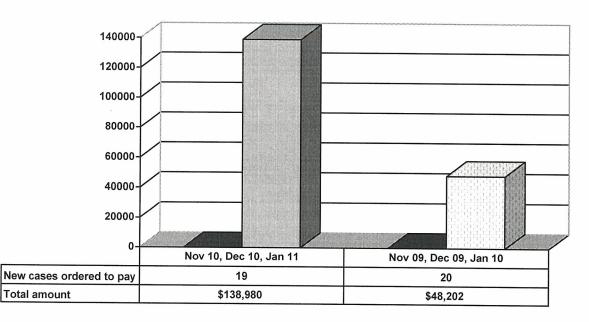


Age Demographics for Adult Intakes





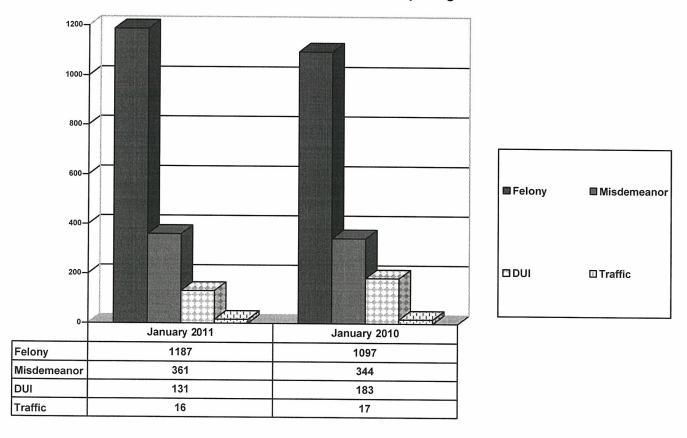
ADULT SUPERVISION INFORMATION MONTHS OF NOVEMBER 2010, DECEMBER 2010 AND JANUARY 2011 (Compared with prior year information)



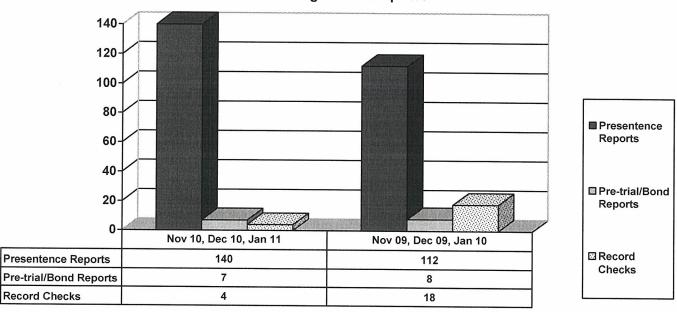
Restitution Ordered in New Adult Cases

à.

Breakdown of Adult Caseload at end of Reporting Periods

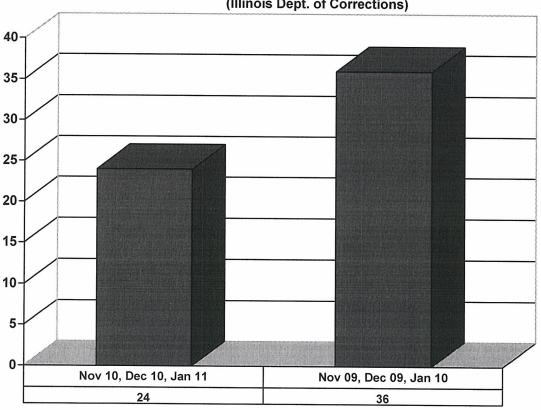


ADULT SUPERVISION INFORMATION MONTHS OF NOVEMBER 2010, DECEMBER 2010 AND JANUARY 2011 (Compared against prior year information)



Adult Investigations Completed

Commitments to DOC (Illinois Dept. of Corrections)



COMPARISON OF PUBLIC DEFENDER OFFICES

	<u>Champaign</u>	McLean
Population ¹	195,671	167,699
No. in poverty	18.7%	11.4%
No. of current PD staff:		
Attorneys:		
F/T attorneys	13^{2}	13
Contract attorneys	1	5
Staff:		
F/T office manager	1	1
F/T secretarial	2	4
F/T paralegal	0	1
F/T investigator	0	1
F/T social worker	0	1
P/T file clerk	0	1
No. of cases assigned to PD's office in 2010^3		
felonies	2341	943
misdemeanors	1386	1423
juvenile delinq.	286	128
No. of cases assigned to PD's office in 2009		120
felonies	2223	897
misdemeanors	1612	1400
juvenile delinq.	304	81
	501	01

 ¹ From US census website
 ² 14 positions exist but only 13 positions were fully funded for 2010-11
 ³ From county websites

CASELOAD COMPARISON

	Felonies	Misdemeanors
ABA caseload guidelines per attorney per year:	150	400
Approx. no. of cases per attorney per year based on type of case, 2010:		
Champaign County ⁴	312	1109
McLean County ⁵	118	712

CHAMPAIGN COUNTY CASE TRENDS⁶

	Felony	Misdemeanor	Juvenile delinq.
2003	2245	1451	84
'04	2381	1698	148
'05	2415	1835	225
'06	2135	1603	215
'07	2270	1610	208
'08	2329	1714	268
'09	2183	1737	301
'10	2166	1453	326

⁴ For felonies: 6 F/T felony and 3 P/T (considered 1.5 F/T) vs. 2341 felonies. For misdemeanors: During most of 2010, 1.5 attorneys handled misdemeanors. Effective Nov. 1, only one attorney handles misdemeanors. For this analysis, 1.25 attorneys is being used vs. 1386 cases. In 2011, the total number of cases handled by the PD misdemeanor attorney will effectively be the number that the entire office handles. ⁵ For felonies: 6 F/T felony and 4 P/T (considered to be 2 F/T) vs. 943 felonies. For misdemeanors, McLean has 2 attorneys vs. 1423 cases.

⁶ Total filings by case type per the Champaign County circuit clerk



SHERIFF DAN WALSH CHAMPAIGN COUNTY SHERIFF'S OFFICE

March 8, 2011

Dear Board Members and Administrator Busey:

204 E. Main Street Urbana, Illinois 61801-2702 (217) 384-1204

RE: House Bill 1293

1.

2.

3.

4.

The above bill, sponsored by Representative Lang, is pending in Springfield. It is essentially the same as HB5055 which did not make it into law last year. The main feature of it is to allow plaintiffs (normally banks) to pick their own private firm to handle the (mortgage) foreclosure sale and remove this (and the related revenue) from the Sheriff's duties. I believe the supporters argue it would faster and perhaps cheaper for the plaintiff.

I and I believe all Illinois Sheriffs are opposed to this bill for several reasons.

It removes significant revenue from the Sheriff and therefore the County. Our revenue from this item is projected at \$93,000 for this fiscal year (based on YTD) 2010 - \$133,800 2009 - \$127,800 The Sheriff will still have to respond and take action if a defendant does not voluntarily vacate – much like we do with evictions.

The Sheriff provides an independent and unbiased Officer of the Court to handle the process (Sheriffs and deputies cannot bid at these sales) and our process is open to public view and inspection.

This Office does not cause any unnecessary delay in the process. We conduct public sales twice a month (2nd and 4th Fridays) at the Courthouse. <u>If a plaintiff has properly moved the case through</u> <u>court and given the currently required public notices</u> we can set the matter on the next Friday sale as long as we get the appropriate paperwork by the Wednesday morning before the Friday. You cannot get much more efficient than two days notice.

Public foreclosure buyers have a central point (Sheriff's Office) to review possible properties for purchase. This can result in more money for the plaintiff and a lesser deficiency dollar judgment against the former homeowner/defendant.

This bill may benefit some plaintiff banks and it will certainly benefit some private firms/individuals who want to do the sales, but it will be at the expense of Counties and not be in the public's best interest. I urge you to contact Representatives and Senators to oppose this bill.

Sincerely, Dan Walsh Sheriff

Dan Walsh Sheriff

ph (217) 384-1205 fax (217) 384-3023

Chief Deputy

Kris Bolt ph (217) 384-1222 fax (217) 384-1219

Capt. Tim Voges ph (217) 384-1207 fax (217) 384-1219

Jail Superintendent

Michael Moore ph (217) 384-1243 fax (217) 384-1272

Jail Information ph (217) 384-1243 fax (217) 384-1272

Investigations ph (217) 384-1213 fax (217) 384-1219

Civil Process ph (217) 384-1204 fax (217) 384-1219

Records/Warrants ph (217) 384-1233 March 7, 2011

SIGNIFICANT REVENUE LINE ITEMS/CATEGORIES	FY2010 YTD	FY2010 ACTUAL	FY2011 BUDGET	FY2011 YTD	Projected % to be	Projected \$\$ to be	\$ Difference to Original
	2/28/2010	12/31/2010	12/1/2010	2/28/2011	Received	Received	Budget
PROPERTY TAXES (CURRENT)	\$0	\$8,043,992	\$8,104,010	\$0	100%	\$8,104,010	\$0
PROPERTY TAXES (ESCROW)	\$0	\$0	\$0	\$0	0%	\$0	\$0
PROPERTY TAXES (BACK)	\$0	\$14,560	\$5,200	\$0	100%	\$5,200	\$0
MOBILE HOME TAXES	\$0	\$8,996	\$10,000	\$25	100%	\$10,000	\$0
PAYMENT IN LIEU OF TAXES	\$3,895	\$7,501	\$4,500	\$0	100%	\$4,500	\$0
COUNTY HOTEL/MOTEL TAX	\$3,074	\$27,580	\$31,000	\$2,120	64%	\$19,862	-\$11,138
COUNTY AUTO RENTAL TAX	\$2,467	\$14,552	\$15,000	\$1,132	45%	\$6,699	-\$8,301
PENALTIES ON TAXES	\$7,078	\$640,898	\$724,000	\$3,358	90%	\$650,000	-\$74,000
BUSINESS LICENSES & PERMITS	\$1,400	\$32,164	\$41,750	\$1,028	100%	\$41,750	
NON-BUSINESS LIC. & PERMITS	\$136,182	\$816,498	\$724,500	\$129,153	105%	\$764,011	\$39,511
FEDERAL GRANTS	\$27,236	\$514,188	\$500,679	\$65,490	100%	\$500,679	
STATE GRANTS	\$21,013	\$201,248	\$215,762	\$28,657	100%	\$215,762	\$0
STATE SHARED REVENUE							
CORP. PERS. PROP. REPL. TAX	\$0	\$852,937	\$866,754	\$0	100%	\$866,754	\$0
1% SALES TAX (UNINCORPOR.)	\$170,877	\$1,063,758	\$1,071,574	\$182,771	100%	\$1,067,291	-\$4,283
1/4% SALES TAX (ALL COUNTY)	\$793,039	\$4,857,463	\$4,936,129	\$837,189	105%	\$5,185,584	\$249,455
USE TAX	\$56,026	\$399,249	\$415,000	\$83,588	117%	\$486,608	\$71,608
INHERITANCE TAX	\$165,029	\$334,125	\$165,709	\$0	100%	\$165,709	\$0
STATE REIMBURSEMENT	\$255,699	\$1,271,402	\$1,265,203	\$8,676	100%	\$1,265,203	\$0
SALARY REIMBURSEMENT	\$0	\$371,302	\$122,075	\$0	255%	\$311,075	\$189,000
STATE REV./SALARY STIPENDS	\$0	\$38,159	\$31,100	\$0	100%	\$31,100	\$0
INCOME TAX	\$230,124	\$2,167,472	\$2,509,827	\$730,680	91%	\$2,278,909	-\$230,918
CHARITABLE GAMES LIC/TAX	\$0	\$1,098	\$0	\$0	0%	\$0	\$0
OFF-TRACK BETTING	\$7,957	\$58,112	\$65,000	\$3,041	82%	\$53,000	-\$12,000
LOCAL GOVERNMENT REVENUE	\$0	\$728,644	\$530,276	\$49,467	100%	\$530,276	\$0
LOCAL GOVERNMENT REIMBURSE.	\$7,476	\$494,694	\$484,848	\$66,425	100%	\$484,848	\$0
GENERAL GOVERNMENT	\$646,921	\$4,151,842	\$4,201,376	\$754,962	103%	\$4,348,256	\$146,880
FINES	\$136,671	\$1,051,402	\$1,067,500	\$165,397	97%	\$1,032,293	
FORFEITURES	\$0	\$18,706	\$15,000	\$400	53%	\$8,000	-\$7,000
INTEREST EARNINGS	\$6,945	\$49,718	\$23,500	\$2,369	77%	\$18,130	
RENTS & ROYALTIES	\$99,938	\$587,699	\$618,754	\$535,695	165%	\$1,018,754	\$400,000
GIFTS & DONATIONS	\$991	\$23,002	\$22,504	\$4,350	100%	\$22,504	\$0
OTHR FIN. SOURCESFIX. ASSETS	\$17,736	\$15,692	\$6,000	\$0	100%	\$6,000	\$0
OTHR. MISC. REVENUE	\$15,488	\$82,117	\$77,505	\$17,964	100%	\$77,505	
INTERFUND TRANSFERS	\$446,181	\$1,876,282	\$1,706,699	\$222,053	100%	\$1,706,699	
INTERFUND REIMBURSEMENTS	\$3,671	\$404,054	\$438,849	\$6,002	100%	\$438,849	\$0
OTHER FINANCING SOURCES	÷0,011	÷,	+,	+0,00L		<i></i>	
TOTALS	\$3,263,114	\$31,221,106	\$31,017,583	\$3,901,994	102%	\$31,725,822	\$708,239

FY2011 General Corporate Fund Expenditure Projection Report

SIGNIFICANT EXPENDITURE LINE ITEMS/CATEGORIES	FY2010 ACTUAL 2/28/2010	FY2010 ACTUAL 12/31/2010	FY2011 BUDGET 12/1/2010	FY2011 YTD 1/31/2011	PROJECT % TO BE SPENT	PROJECTED \$ TO BE SPENT	\$ Difference TO ORIGINAL BUDGET (+/-)
PERSONNEL							
Regular Salaries & Wages	\$2,877,088	\$12,393,248	\$12,452,646	\$2,730,940	98.69%	\$12,289,229	-\$163,417
SLEP Salaries	\$1,610,497					· · / /	
SLEP Overtime	\$75,587						
Fringe Benefits	\$620,246						
COMMODITIES							
Postage	\$66,453	\$168,377	\$240,282	\$66,922	84.44%	\$202,901	-\$37,381
Purchase Document Stamps	\$120,000	\$495,800	\$448,800	\$140,925	130.36%		
Gasoline & Oil	\$28,398	\$166,864	\$247,214	\$18,900	64.77%	\$160,132	-\$87,082
All Other Commodities	\$94,707	\$497,956	\$612,887	\$89,588	90.20%	\$552,842	-\$60,045
SERVICES							
Gas Service	\$115,363	\$400,422	\$400,000	\$110,312	97.41%	\$389,654	-\$10,346
Electric Service	\$100,108		\$900,000	\$112,459	102.62%	\$923,620	\$23,620
Medical/Professional Services	\$321,929	\$1,147,926	\$1,055,314	\$236,129	89.84%	\$948,089	-\$107,225
All Other Services	\$737,865	\$3,490,196	\$3,928,368	\$676,260	96.71%	\$3,798,998	-\$129,370
CAPITAL							
Vehicles	\$0	\$19,140	\$80,000	\$0	100.00%	\$80,000	\$0
All Other Capital	\$16	\$173,007	\$31,836	\$10,121	100.00%	\$31,836	\$0
TRANSFERS							
To Capital Improvement Fund	\$0	\$137,020	\$123,028	\$0	100.00%	\$123,028	\$0
To All Other Funds	\$0	\$172,845	\$176,358	\$0	100.00%	\$176,358	\$0
DEBT REPAYMENT	\$246,576	\$361,741	\$361,979	\$248,379	100.00%	\$361,979	\$0
TOTAL	\$7,014,832	\$30,175,350	\$31,017,303	\$6,611,378	97.55%	\$30,257,051	-\$760,252

FY2011 General Corporate Fund Projection Summary Report

SUMMARY						
\$2,899,655 9.35%	Fund Balance Less Loan \$2,566,528 8.27%					
<i>Budgeted</i> \$31,017,583 \$31,017,303	<i>Projected</i> \$31,725,822 \$30,257,051					
\$280	\$1,468,771					
\$2,899,935 9.35%	\$4,368,426 14.08%					
-\$333,127	-\$333,127					
\$2,566,808 8.28%	\$4,035,299 13.01%					
	\$2,899,655 9.35% Budgeted \$31,017,583 \$31,017,303 \$280 \$2,899,935 9.35% -\$333,127 \$2,566,808					

GENERAL CORPORATE FUND - FY2011 BUDGET CHANGE REPORT

General Corporate Fund Original Budget As	Of:	12/1/2010		
Expenditure		\$30,920,984		
Revenue		\$30,920,984		
Revenue/Expenditure Difference		\$0		
General Corporate Fund Budget As Of:		<u>3/7/2011</u>		
Expenditure	\$31,017,303	% Inc/Dec	0.31%	Revenue/Exp.
Revenue	\$31,017,583	% Inc/Dec	0.31%	\$280

EXPENDITURE CHANGES

			Revenue	
Department	Description	Expenditure Change	Change	Difference
Physical Plant	Brookens Lighting Grant	\$60,924	\$60,924	\$0
County Board	MLK Event Accounting	\$7,500	\$7,500	\$0
EMA	EOC Grant	\$19,548	\$19,548	\$0
Planning & Zoning	Grant for Building Code Feasibility Study	\$8,045	\$8,325	\$280
Coroner	Indigent Cremation	\$302	\$302	\$0
TOTAL		\$96,319	\$96,599	\$280

Changes Attrributable to Recurring Costs	\$302	\$302	\$0
Changes Attributable to 1-Time Expenses	\$96,017	\$96,297	\$280

2011 - General Corp Collections Summary

Account	Account Name	County Line #	Total Payments	December	January	February	March	April
5400	Bond Fees	080-030-341.36	\$610.00	\$185.00	\$75.00	\$350.00		
5940	Bond Forfeitures	080-041-351.10	\$446.00	\$223.00	\$223.00			
5220	Circuit Clerk Filing Fees	080-030-341.36	\$11,764.48	\$1,571.65	\$2,584.88	\$7,607.95		
5323	County Ordinance	080-041-351.15	\$1,816.75	\$207.75	\$410.00	\$1,199.00		
5222	County Traffic (38.675%)	080-030-341.36	\$10,552.61	\$1,260.32	\$3,012.52	\$6,279.77		
5320	Court Finance Fees	080-030-341.36	\$723.30	\$216.45	\$32.10	\$474.75		
5240	Court Security	080-140-341.19	\$8,028.40	\$972.16	\$1,856.68	\$5,199.56		
5530	Crime Laboratory Fees	080-030-341.36	\$28.02	\$10.00	\$8.02	\$10.00		
5420	Criminal Surcharge	080-030-341.36	\$75.26	\$5.12	\$14.79	\$55.35		
5654	Domestic Battery	080-030-341.36	\$1.99	\$0.91	\$0.08	\$1.00		
5409	DUI Fine	080-040-351.11	\$0.00					
5410	Fines	080-040-351.10	\$5,848.16	\$231.96	\$654.23	\$4,961.97		
5330	Miscellaneous Fees	080-030-341.36	\$3.00		\$3.00			
5208	Motion to Vacate	080-030-341.36	\$0.00					
5215	Notices Mailed First Class	080-030-341.36	\$791.81	\$111.81	\$218.00	\$462.00		
5325	Overage & Shortage Fees	080-030-341.36	\$0.00					
5282	Preliminary Hearing Fees	080-041-341.10	\$0.00					
5470	Public Defender Fees	080-036-341.10	\$85.00	\$85.00				
5337	Regular Drug Fines	080-041-351.10	\$0.00					
5270	Sheriff's Fees	080-040-341.10	\$637.03	\$59.86	\$205.29	\$371.88		
5620	Spinal Cord	080-030-341.36	\$0.60	\$0.12	\$0.12	\$0.36		
5532	State Offender DNA	080-030-341.36	\$15.99	\$14.02	-\$0.51	\$2.48		
5280	States Attorney Fees	080-041-341.10	\$3,455.60	\$502.26	\$730.77	\$2,222.57		
5335	Street Value Drug Fine	080-041-351.10	\$90.36	\$47.33	\$0.00	\$43.03		
5421	Traffic/Criminal Surcharge	080-030-341.36	\$193.99	\$29.78	\$44.93	\$119.28		
5610	Trauma Fund	080-030-341.36	\$24.31	\$4.69	\$3.68	\$15.94		
5385	Unsatisfied Judgment	080-041-351.10	\$1,424.89	\$858.25	\$153.00	\$413.64		
5273	Work Release Fees	080-140-341.28	\$0.00					
		Totals:	\$46,617.55	\$6,597.44	\$10,229.58	\$29,790.53	\$0.00	\$0.00

Account Description	Total: YTD	County: YTD	State: YTD	Agency: YTD	Other: YTD	Float
% Breakdown-County	\$10,552.61	\$10,552.61				
% Breakdown-State	\$4,651.55		\$4,651.55			
Arrestee's Medical	\$1,142.65	\$1,142.65				
Automation	\$3,992.46	\$3,992.46				
Bond Fees	\$610.00	\$610.00				
Bond Forfeitures	\$446.00	\$446.00				
Circuit Clerk Filing Fees	\$11,764.48	\$11,764.48				
City Attorney Fees	\$0.00					
Clerk Operation/Administration	\$35.50	\$35.50				
Collection Fees	\$57,716.31				\$57,716.31	
Construction Safety	\$375.00		\$375.00			
County Ordinance	\$1,816.75	\$1,816.75				
Court Finance Fees	\$723.30	\$723.30				
Court Security	\$8,028.40	\$8,028.40				
Crime Laboratory Fees	\$280.29	\$28.02	\$252.26			\$0.0 ⁻
Crime Stoppers	\$160.00			\$160.00		
Criminal Surcharge	\$3,764.78	\$75.26	\$3,689.45			\$0.07
Document Storage	\$3,497.50	\$3,497.50				
Domestic Battery	\$20.00	\$1.99	\$17.99			\$0.02
Domestic Violence	\$286.87		\$286.87			
Driver's Education	\$7,393.47		\$7,393.47			
Drug Court Program	\$605.50	\$605.50				
Drug Fund - Local	\$39.24			\$39.24		
Drug Fund Assessment	\$1,007.00		\$1,007.00			
DUI - 80% Illinois	\$1,790.92		\$1,790.92			
DUI Fine	\$288.00		\$230.40	\$57.60		
Fines	\$81,495.14	\$1,835.85		\$79,659.29		
Fire Prevention Fund	\$90.00		\$90.00			
Fire Truck Revolving Fund	\$90.00		\$90.00			
Foreign Service Fees	\$36.00			\$36.00		
Late Fees	\$25,174.04	\$25,174.04				
LEADS Maintenance Fund	\$730.38		\$730.38			
Miscellaneous Fees	\$3.00	\$3.00				
Mandatory Assessment	\$0.00					
Motion to Vacate	\$0.00					
Notices Mailed First Class	\$791.81	\$791.81				
Overage & Shortage Fees	\$0.00					
Preliminary Hearing Fees	\$0.00		16			

Account Description	Total: YTD	County: YTD	State: YTD	Agency: YTD	Other: YTD	Float
Prison Review Board	\$0.50			\$0.50		
Probation Monitoring Fees	\$4,326.10	\$4,326.10				
Public Defender Fees	\$85.00	\$85.00				
Regular Drug Fines	\$0.00					
Restitution	\$1,674.33				\$1,674.33	
School District Fine	\$50.00			\$50.00		
Serious Traffic Violations	\$140.00	\$35.00	\$105.00			
Sex Offender Registration	\$0.00					
Sheriff's Fees	\$637.03	\$637.03				
Spinal Cord	\$25.00	\$0.60	\$24.35			\$0.05
State Offender DNA	\$319.73	\$15.99	\$303.73			\$0.01
State Police Service	\$10.00		\$10.00			
States Attorney Fees	\$3,455.60	\$3,455.60				
Street Value Drug Fine	\$355.73	\$90.36	\$30.11	\$73.14		\$162.12
TR/CR Conviction Pen	\$168.00		\$168.00			
Traffic School Tuition	\$0.00					
Traffic/Criminal Surcharge	\$9,703.67	\$193.99	\$9,509.51			\$0.17
Trauma Fund	\$985.62	\$24.31	\$960.65			\$0.66
Unsatisfied Judgment	\$1,424.89	\$1,424.89				
Vehicle Fund	\$40.00			\$40.00		
Victim's Fund	\$302.56		\$302.56			
Victims Fund Fine	\$4,368.20		\$4,368.20			
Work Release Fees	\$0.00					
Totals:	\$257,470.91	\$81,413.99	\$36,387.40	\$80,115.77	\$59,390.64	\$163.11

RESOLUTION NO. 7646

RESOLUTION ESTABLISHING FY2011 SALARY INCREASE FOR NON-BARGAINING EMPLOYEES OF THE GENERAL CORPORATE, HIGHWAY AND ANIMAL CONTROL FUNDS

WHEREAS, the Champaign County Board acknowledges that the non-bargaining employees of the General Corporate, Highway and Animal Control Funds have not received unilateral wage increases since December 1, 2008 – the first day of the County's FY2009 fiscal year; and

WHEREAS, the Champaign County Board has cut expenditures in its General Corporate Fund over the last two years to a point where it is anticipated that ongoing operating revenues will cover the amended level of operating expenditures; and

WHEREAS, the Champaign County Board has determined that it has the ability to provide a 2.5% wage increase to its non-bargaining employees in the General Corporate, Highway and Animal Control Funds for FY2011 under the following parameters:

- a) All non-bargaining employees who were employed by the County on December 1, 2009 and continue in employment with the County as of March 20, 2011 shall be entitled to the FY2011 wage increase, with the exception of those employees who received a promotional increase between 6% and 10% on December 1, 2010;
- b) The Exempt non-bargaining employees shall receive a one-time payment equal to 2.5% of their current annual salary on April 1, 2011;
- c) The Non-Exempt non-bargaining employees shall receive a 2.5% adjustment to their hourly rate to go into effect as follows:
 - 1) Hourly rate to be adjusted on March 20, 2011 for all future payrolls; and
 - 2) Hourly rate adjustment of 2.5% to be calculated on the hours worked from December 1, 2010 through March 19, 2011 and paid in a lump sum on April 1, 2011; and

WHEREAS, the Champaign County Board acknowledges that for the purposes of this Resolution, the term non-bargaining employees shall include appointed officials of the General Corporate, Highway and Animal Control Funds, except for appointed officials whose terms of employment are defined by specific contracts between the official and the County Board;

NOW, THEREFORE BE IT RESOLVED by the Champaign County Board that the non-bargaining employees of the General Corporate, Highway and Animal Control Funds shall receive a 2.5% wage increase for FY2011 under the following parameters:

a) All non-bargaining employees who were employed by the County on December 1, 2009 and continue in employment with the County as of March 20, 2011 shall be entitled to the FY2011 wage increase, with the exception of those employees who received a promotional increase between 6% and 10% on December 1, 2010;

- b) The Exempt non-bargaining employees shall receive a one-time payment equal to 2.5% of their current annual salary on April 1, 2011;
- c) The Non-Exempt non-bargaining employees shall receive a 2.5% adjustment to their hourly rate to go into effect as follows:
 - 1) Hourly rate to be adjusted on March 20, 2011 for all future payrolls; and
 - 2) Hourly rate adjustment of 2.5% to be calculated on the hours worked from December 1, 2010 through March 19, 2011 and paid in a lump sum on April 1, 2011;

BE IT FURTHER RESOLVED by the Champaign County Board that the term nonbargaining employees shall include appointed officials of the General Corporate, Highway and Animal Control Funds, except for appointed officials whose terms of employment are defined by specific contracts between the official and the County Board.

PRESENTED, ADOPTED, APPROVED, AND RECORDED this 17th day of March, A.D. 2011.

ATTEST:

C. Pius Weibel, Chair Champaign County Board

Gordy Hulten, County Clerk and Ex-Officio Clerk of the County Board

Champaign County Treasurer Monthly Financial Report February 2011

Champaign County Committee of the Whole March 8, 2011

Champaign County Treasurer's Fund Daniel J. Welch, Champaign County Treasurer				Page 1	
February 28, 2011 Fund Name	Fund Balance	Certificate of Deposit	Cash	Illinois Funds (Incl. in Cash)	
			bitrarech a sea area an anna anna an an an an an		
074-Nursing Home Bond Debt Service	\$1,401,119.87	\$0.00	\$1,401,119.87	Combined Trust & Agency	
075 - Regional Planning Commission	\$352,793.26	\$0.00	\$352,793.26	Combined RPC	
076 - Tort Immunity	(\$720,636.47)	\$0.00	(\$720,636.47)	Combined Trust & Agency	
080 - General Corporate	(\$131,030.25)	\$0.00	(\$131,030.25)	Combined Gen Corp	
081 - Nursing Home (Enterprise)	\$346,114.19	\$0.00	\$346,114.19	\$281,712.5	
083 - County Highway	(\$75,262.77)	\$0.00	(\$75,262.77)	Combined Highway	
084 - County Bridge	\$1,533,990.04	\$0.00	\$1,533,990.04	Combined Highway	
085 - County Motor Fuel	\$3,985,487.03	\$0.00	\$3,985,487.03	Combined Highway	
086 - Township Motor Fuel	\$1,428,602.62	\$800,000.00	\$628,602.62	Combined Highway	
087 - Township Bridge	\$230,320.43	\$0.00	\$230,320.43	Combined Highway	
088 - I.M.R.F.	\$696,537.10	\$0.00	\$696,537.10	Combined Trust & Agency	
089 - Public Health	\$248,372.31	\$0.00	\$248,372.31	Combined Trust & Agency	
090 - Mental Health	\$1,027,774.51	\$0.00	\$1,027,774.51	Combined Trust & Agency	
091 - Animal Control	\$7,892.98	\$0.00	\$7,892.98	Combined Trust & Agency	
092 - Law Library	\$93,350.35	\$0.00	\$93,350.35	Combined Trust & Agency	
094 - Payroll	\$0.00	\$0.00	\$0.00	N/A	
095 - Inheritance	\$0.10	\$0.00	\$0.10	Combined Trust & Agency	
097 - Estate	\$30,569.70	\$0.00	\$30,569.70	Combined Trust & Agency	
098 - Accounts Payable	\$0.00	\$0.00	\$0.00	N/A	
103 - Highway Federal Matching	\$342,854.39	\$0.00	\$342,854.39	Combined Highway	
104 - Head Start	\$924,063,39	\$0.00	\$924,063.39	Combined RPC	
105 - Capital Equipment Replacement	\$1,169,874.40	\$0.00	\$1,169,874.40	Combined Gen Corp	
106 - Public Safety Sales Tax	\$2,275,541.18	\$0.00	\$2,275,541.18	Combined Trust & Agenc	
107 - Geographic Information System	\$288,486.02	\$0.00	\$288,486.02	Combined Trust & Agenc	
108 Developmental Disability	\$633,155.39	\$0.00	\$633,155.39	Combined Trust & Agenc	

s 7

Daniel J. Welch, Champaign County Treasurer February 28, 2011	Fund	Certificate of	Cash	Page 2 Illinois Funds
Fund Name	Balance	Deposit		(Incl. in Cash)
109 Delinquency Prevention Grant	\$71,710.83	\$0.00	\$71,710.83	Combined Trust & Age
188 - Social Security	\$47,687.92	\$0.00	\$47,687.92	Combined Trust & Age
303 - Court Complex Construction	\$998,783.84	\$0.00	\$998,783.84	Combined Construction
304 - Highway Facility Construction	\$155,085.83	\$0.00	\$155,085.83	Combined Construction
305 - Art Bartell Construction	\$1,418,652.26	\$0.00	\$1,418,652.26	Combined Trust & Age
350 - Highway Bond Debt Service	\$519.85	\$0.00	\$519.85	N/A
474 - RPC / USDA Loan	\$250,180.68	\$0.00	\$250,180.68	Combined RPC
475 - R.P.C. Economic Development Loans	\$898,772.57	\$0.00	\$898,772.57	Combined Trust & Age
476 - Self-Funded Insurance	\$1,504,450.63	\$0.00	\$1,504,450.63	Combined Trust & Age
610 - Working Cash	\$377,820.91	\$0.00	\$377,820.91	Combined Trust & Age
611 - Co. Clerk Death Certificate Surcharge	50.00	\$0.00	\$0.00	Combined Trust & Age
612 - Sheriff Drug Forfeitures	\$78,749.74	\$0.00	\$78,749.74	Combined Trust & Age
613 - Court's Automation	\$217,767.46	\$0.00	\$217,767.46	Combined Trust & Age
514 - Recorder's Automation	\$555,511.98	\$0.00	\$555,511,98	Combined Trust & Age
517 - Child Support Service	\$531,142.29	\$0.00	\$531,142.29	Combined Trust & Age
518 - Probation Services	\$483,355.74	\$0 .00	\$483,355.74	Combined Trust & Age
519 - Tax Sale Automation	\$48,425.52	\$0.00	\$48,425.52	Combined Trust & Age
520 - Health-Hospital Insurance	\$170,825.64	\$0.00	\$170,825.64	Combined Trust & Age
621 - State Attorney Drug Forfeiture	\$20,466.86	\$0.00	\$20,466.86	Combined Trust & Age
527 - Property Tax Interest Fee	\$101,075.75	\$0.00	\$101,075.75	Combined Trust & Age
528 - Election Assistance / Accessibility	\$5,170.16	\$0.00	\$5,170.16	Combined Trust & Age
629 - Courthouse Museum	\$1,291.24	\$0.00	\$1,291.24	Combined Trust & Age
30 - Circuit Clerk Adminstration	\$82,363.17	\$0.00	\$82,363.17	Combined Trust & Ag
531 Shf Fed Assest Forfeitures	\$0.00	\$0.00	\$0.00	Combined Trust & Ag
32 Cir Clk electronic Citations	\$755.00	\$0.00	\$755.00	Combined Trust & Ag
i41 - Access Initiative Grant	\$978,135.32	\$0.00	\$978,135.32	Combined Trust & Ag
658 - Jail Commissary	\$300,075.59	\$0.00	\$300,075.59	Combined Trust & A

Ť

.

Champaign County Treasurer's Fund Daniel J. Welch, Champaign County Treasurer	Balance Report:			
February 28, 2011	Fund	Certificate of	Cash	Page 3 Illinols Funds
Fund Name	Balance	Deposit		(Incl. in Cash)
			······	**************************************
659 - Arrestee's Medical Costs	\$58,052.54	\$0.00	\$58,052.54	Combined Trust & Agency
667 - Property Condemnations	\$44,432.39	\$0.00	\$44,432.39	Combined Trust & Agency
670 - County Clerk Automation	\$47,428.03	\$0.00	\$47,428.03	Combined Trust & Agency
671 - Court Document Storage	\$323,779.18	\$0.00	\$323,779.18	Combined Trust & Agency
675 - Victim Advocacy Grant	\$2,757.62	\$0.00	\$2,757.62	Combined Trust & Agency
676 - Solid Waste Management	\$66,835.23	\$0.00	\$66,835.23	Combined Trust & Agency
677 - Juvenile Intervention Services	\$12,497.22	\$0.00	\$12,497.22	Combined Trust & Agency
679 - Child Advocacy Center	\$14,719.67	\$0.00	\$14,719.67	Combined Trust & Agency
681 - Juvenile Infomation Sharing Grant	\$3,201.57	\$0.00	\$3,201.57	Combined Trust & Agency
685 - Drug Court Program Gmt.	\$45,223.73	\$0.00	\$45,223.73	Combined Trust & Agency
699 - Garnishments	\$4,088.24	\$0.00	\$4,088.24	Combined Trust & Agency
850 - GIS Joint Venture	\$180,935.30	\$0.00	\$180,935.30	Combined RPC
General Corporate Combined liFunds				\$237,031.33
R.P.C. Combined IlFunds				\$2,128,067.60
Highway Combined IlFunds				\$6,517,842.68
Construction Combined IlFunds				\$2,550,796.15
Trust & Agency Combined IIFunds				\$6,851,496.47
· · · · · · · · · · · · · · · · · · ·				
				•
Grand Totals	\$26,192,697.27	\$800,000.00	\$25,392,697.27	\$18,566,946.75

ł

Daniel J.Welch, Champaign County Treasurer February 28, 2011	
Fund Name	Amount
076 Tort Immunity	(\$720,636.47
080 General Corporate	(\$131,030.25
083 County Highway	(\$75,262.77
Totals	(\$926,929.49
081 - Nursing Home Fund Balance 02/28/2011	\$346,114.19
Outstanding Loans to General Corp	(\$333,142.00
Actual Fund Balance	\$12,972.19

ı

<u>4</u> 24

τ 7

.

Monthly Portfolio Management Summary

Daniel I. Walsh Champaine County To		February 2011		
Daniel J. Welch-Champaign County Tra Investment Type	# Accounts	Amount	% of Portfolio	
Certificates of Deposit	1	\$800,000.00	3.05%	
Bank Accounts	9	\$6,825,750.52	26.06%	
Illinois Funds Investment Pool	6	\$18,566,946.75	70.89%	
Totals		\$26 102 607 27	100.000/	
Totals		\$26,192,697.27	100.00%	
Certificates of Deposit:	# CD's	Avg. Rate	Amount	Avg. Ter
Current Month Purchases	0	0.000%	\$0.00	
Portfolio	1	0.250%	\$800,000.00	91
Investment Aging Report - Days	# CD's	Amount	% of Portfolio	
1 - 30	0	\$0.00	0.00%	
31 - 60	0	\$0.00	0.00%	
61 - 90	1	\$800,000.00	100.00%	
91 - 180	0	\$0.00	0.00%	
181+	0	\$0.00	0.00%	
Totals	1	\$800,000.00	100.00%	
Illinois Funds Average Daily Yield:				
Money Market Fund	February 2011 0.094%	February 2010 0.090%		

.

<u>5</u> 25

Champaig Daniel I We	ich-Cham	y Treasurer (paign County Tr	Outstandin	g Investments - Februar	ry 2011			02020211	Calculation
#	Dept,	Purchased	Bank	Account Number	Due	Rate	Amount	02/22/2011 Term	Of Interest Earnings
1	086	01/07/2011			-		**********************		
2	000	01/07/2011	FreeStar	CD# 30727	04/08/2011	0.250%	\$800,000.00	91	\$498.63
3									\$0.00 \$0.00
4									\$0.00
5						1			\$0.00
6									\$0.00
7 8									\$0.00
<u> </u>			<u> </u>						\$0.00
10									\$0.00 \$0.00
11					1				\$0.00
12				P 9 4 6 ¹⁴ 4					\$0.00
13									\$0.00
<u>14</u> 15									\$0.00
16		·······							\$0.00
17									\$0.00
18									\$0.00 \$0.00
19			· · · · · · · · · · · · · · · · · · ·						\$0.00
20		1							\$0.00
21									\$0.00
22									\$0.00
23 24									\$0.00
25									\$0.00
26		· · · · ·							\$0.00 \$0.00
27		********							\$0.00
28									\$0.00
29									\$0.00
<u> </u>		•							\$0.00
32							·		\$0.00
33									\$0.00
34						[\$0.00 \$0.00
35				1				• • • • • • • • • • • • • • • • • • • •	\$0.00
36									\$0.00
37									\$0.00
38 39									\$0.00
40									\$0.00
41				· · · ·					\$0.00
42									\$0.00 \$0.00
43							••••••••••••••••••••••••••••••••••••••		\$0.00
44				····					\$0.00
45									\$0.00
46 47									\$0.00
47				· · · · · · · · · · · · · · · · · · ·					\$0.00
49									\$0.00
50	•					· · · ·			\$0.00
51									\$0.00 \$0.00
52									\$0.00
53									\$0.00
54 55									\$0.00
55									\$0.00
57									\$0.00
58									\$0.00
59									\$0.00 \$0.00
60									\$0.00
61					· · · ·				\$0.00
62 63									\$0.00
64								P. 41. 00	\$0.00
65									\$0.00
									\$0.00
				\$800,000.00		0.250%	\$800,000.00		A 400 C2
				\$000,000.00		0.23070	3000,000.00	91	\$498.6

.

.

Revenue Report 1	for General Corpor	ate Fund	2011	February		Danieł J. Welch -	Champaign County Treasurer	
Collection	One Cent	Quarter Cent	Income	Personal Prop.	Local Use	OTB	County Auto	Totals
Period	Sales Tax	Sales Tax	Tax	Replace Tax	Tax		Rental Tax	
Jan.2011	\$98,236.22	\$418,063.46		\$93,207.42	\$36,558.80	\$3,041.07	\$613.37	\$649,720.34
% Change	18.98%	8.44%	-100.00%	-17.75%	38.31%	-16.97%	-58.16%	-23.79%
Feb.2011	\$84,535.27	\$419,125.34					\$518.42	\$504,179.03
% Change	-4.27%	2.85%	-100.00%	N/A	-100.00%	-100.00%	-48.21%	-37.03%
Mar.2011								\$0.00
% Change	-100.00%	-100.00%	-100.00%	-100.00%	-100.00%	-100.00%	-100.00%	-100.00%
Apr.2011								\$0.00
% Change	-100.00%	-100.00%	-100.00%	-100.00%	-100.00%	-100.00%	-100.00%	-100.00%
May.2011								\$0.00
% Change	-100.00%	-100.00%	-100.00%	-100.00%	-100.00%	-100.00%	-100.00%	-100.00%
Jun.2011								\$0.00
% Change	-100.00%	-100.00%	-100.00%	N/A	-100.00%	-100.00%	-100.00%	-100.00%
Jul.2011								\$0.00
% Change	-100.00%	-100.00%	-100.00%	-100.00%	-100.00%	-100.00%	-100.00%	-100.00%
Aug.2011								\$0.00
% Change	-100.00%	-100.00%	-100.00%	-100.00%	-100.00%	-100.00%	-100.00%	-100.00%
Sep.2011								\$0.00
% Change	-100.00%	-100.00%	-100.00%	N/A	-100.00%	-100.00%	-100.00%	-100.00%
Oct.2011								\$0.00
% Change	-100.00%	-100.00%	-100.00%	-100.00%	-100.00%	-100.00%	-100.00%	-100.00%
Nov.2011								\$0.00
% Change	-100.00%	-100.00%	-100.00%	N/A	-100.00%	-100.00%	-100.00%	-100.00%
Dec.2011								\$0.00
% Change	-100.00%	-100.00%	ERR	-100.00%	-100.00%	-100.00%	-100.00%	-100.00%
Totals:	\$182,771.49	\$837,188.80	\$0.00	\$93,207.42	\$36,558.80	\$3,041.07	\$1,131.79	\$1,153,899.37

Champaign Cou	inty Public Safety	Sales Tax - Montl	ily Report
Daniel J. Welch, Co	unty Treasurer		February
January 1, 2011 to I Year 12	December 31, 2011	Total to Date:	¢15 257 599 10
Month/Year		13th Payment	\$45,357,588.40 Totals
Jan.11	\$366,252.45		\$366,252.45
% Change	4.12%		
Feb.11	\$379,372.44		\$379,372.44
% Change	2.87%		
Mar.11			\$0.00
% Change	-100.00%		
Apr.11			\$0.00
% Change	-100.00%		
May.11			\$0.00
% Change	-100.00%		
Jun.11			\$0.00
% Change	-100.00%		
Jul.11			\$0.00
% Change	-100.00%		
Aug.11			\$0.00
% Change	-100.00%		
Sep.11			\$0.00
% Change	-100.00%		
Oct.11			\$0.00
% Change	-100.00%		
Nov.11			\$0.00
% Change	-100.00%		
Dec.11			\$0.00
% Change	-100.00%		
Toto1-			
Totals	\$745,624.89	\$0.00	\$745,624.89

Champaign County Hotel / Motel Tax Collections Daniel J. Welch-Champaign County Treasurer February							
2011			1 contains				
Collection Period	Motel 6	Sweet Dreams Bed & Breakfast	Totals				
Jan. 2011	\$513.56	\$0.00	\$513.56				
Feb. 2011	\$1,599.88	\$6.25	\$1,606.13				
Mar. 2011			\$0.00				
Apr. 2011			\$0.00				
May. 2011			\$0.00				
Jun. 2011			\$0.00				
Jul. 2011			\$0.00				
Aug. 2011			\$0.00				
Sep. 2011			\$0.00				
Oct. 2011			\$0.00				
Nov. 2011			\$0.00				
Dec.2011		I	\$0.00				
Totals:	\$2,113.44	\$6.25	\$2,119.69				

,

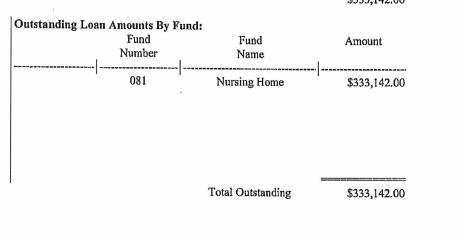
ŝ

		nter-Fund Loa Champaign Cou				February 2011
	Date	FROM: Fund Number	Fund Name	Amount	TO: Fund Number	Fund Name
1	1/18/2010	080	General Corporate	\$333,142.00	081	Nursing Home

\$333,142.00

February 2011

T



County Collector Fund Balances a	is of the end of			February 2011
Daniel J. Welch County Treasurer				
	Balance as of			Current
Accounts	January 2011	Receipts	Distribution	Balance
Real Estate	\$0.00	\$0.00	\$0.00	\$0.00
Mobile Home	\$0.00	\$0.00	\$0.00	\$0.00
Back Taxes	\$0.00	\$79.80	\$0.00	\$79.80
Interest/Penalty	\$1,604.77	\$1,462.68	\$1,604.77	\$1,462.68
Advance Payments	\$2,581,915.46	\$0.00	\$0.00	\$2,581,915.46
Transfer	\$0.00	\$10,856.40	\$10,856.40	\$0.00
Collector Interest	\$22.02	\$134.94	\$0.00	\$156.96
Special Taxes	\$0.00	\$0.00	\$0.00	\$0.00
Due to Taxing District	\$15,620.00	\$5,680.62	\$0.00	\$21,300.62
Pollution Control	\$0.00	\$0.00	\$0.00	\$0.00
Railroads	\$0.00	\$0.00	\$0.00	\$0.00
Cost	\$0.00	\$0.00	\$0.00	\$0.00
Over/Short	\$18,650.81	\$0.00	\$2.40	\$18,648.41
Duplicate Payments	\$0.00	\$0.00	\$0.00	\$0.00
Due from Taxing District	(\$9,963.63)	\$0.00	\$830.21	(\$10,793.84)
Partial Payments	\$11,494.38	\$1,493.98	\$0.00	\$12,988.36
Pilot	\$0.00	\$0.00	\$0.00	\$0.00
R.E. Distribution	\$0.00	\$0.00	\$0.00	\$0.00
R.E./Drainage Distribution	\$0.00	\$0.00	\$0.00	\$0.00
Delinquent Tax Trustee	\$7,701.70	\$0.00	\$1,111.13	\$6,590.57
Unclaimed Property	\$6,265.71	\$0.00	\$0.00	\$6,265.71
City of Champaign Streetscape	\$0.00	\$0.00	\$0.00	\$0.00
Credit Card Returns	\$0.00	\$0.00	\$0.00	\$0.00
Tax Sale Registration Fee	\$0.00	\$0.00	\$0.00	\$0.00
		=======================================		
Totals	\$2,633,311.22	\$19,708.42	\$14,404.91	\$2,638,614.73
Balance to:			÷.,	\$2,638,614.73
				\$0.00

×.

Daniel J. Welch County Treasu	Balance as of			Current
Bank Name	January 2011	Receipts	Distribution	Balance
Busey 2 - Collector	\$483,006.85	\$19,573.48	\$14,405.00	\$488,175.33
Bank of Rantoul	\$8,868.37	\$1.88	\$0.00	\$8,870.2
BankChamp	\$5,333.99	\$2.26	\$0.00	\$5,336.2
Commerce	\$6,179.82	\$0.00	\$0.00	\$6,179.82
Busey Tellers	\$230.54	\$0.11	\$0.00	\$230.65
CIB	\$4,299.22	\$0.55	\$0.00	\$4,299.77
Dewey	\$3,590.59	\$0.49	\$0.00	\$3,591.08
First Fed	\$6,285.23	\$0.53	\$0.00	\$6,285.76
First Mid Illinois	\$5,954.80	\$1.01	\$0.00	\$5,955.81
First Midwest	\$5,058.77	\$0.22	\$0.00	\$5,058.99
Sidell/Homer	\$3,536.41	\$0.15	\$0.00	\$3,536.56
lvesdale	\$7,109.12	\$0.91	\$0.00	\$7,110.03
Ogden	\$6,280.06	\$0.80	\$0.00	\$6,280.86
Fisher	\$3,601.16	\$0.30	\$0.00	\$3,601.46
Gifford	\$5,288.00	\$0.67	\$0.00	\$5,288.67
Longview	\$5,304.72	\$1.35	\$0.00	\$5,306.07
Marine	\$2,768.16	\$0.00	\$0.00	\$2,768.16
First State	\$3,484.56	\$1.39	\$0.00	\$3,485.95
Freestar	\$6,706.42	\$0.57	\$0.00	\$6,706.99
Philo	\$7,411.69	\$0.63	\$0.00	\$7,412.32
Prospect	\$3,881.17	\$0.96	\$0.00	\$3,882.13
Savoy	\$7,580.67	\$1.42	\$0.00	\$7,582.09
Midland States/Strategic	\$5,477.34	\$0.96	\$0.00	\$5,478.30
J of I Credit Union	\$4,824.38	\$1.23	\$0.00	\$4,825.61
Regions	\$4,615.23	\$0.18	\$0.00	\$4,615.41
Centrue	\$4,756.06	\$0.00	\$0.00	\$4,756.06
leartland	\$7,382.67	\$1.25	\$0.00	\$7,383.92
Hickory Point	\$4,888.76	\$1.04	\$0.00	\$4,889.80
Collector CD	\$0.00	\$0.00	\$0.00	\$0.00
Credit Cards In House	\$7,662.49	\$0.73	\$0.00	\$7,663.22
Credit Cards Internet	\$686.22	\$0.06	\$0.00	\$686.28
I Funds Money Market	\$2,001,257.75	\$113.38	\$0.00	\$2,001,371.13
otals	\$2,633,311.22	\$19,708.51	\$14,405.00	\$2,638,614.73
Balance To:				\$2,638,614.73
				\$0.00